	FY 2	022	REVENUES AND PROPEI	RTY TAXATION					
A THE STAD	STATE OF AI	RIZONA	1. Total Budgeted Revenue	es for Fiscal Year 2021	\$ 50,000	0,000			
DITAT DEUS	SCHOOL DISTRICT ANNUAL	EXPENDITURE BUDGET	2. Estimated Revenues by S	Source for Fiscal Year	2022 (excluding property taxes	s)			
	DISTRICTWIDE	BUDGET	Local	1000 \$	7,000,000				
			Intermediate	2000 \$	1,000,000				
TIER A	Ado	pted	State	3000 \$	35,000,000				
	Ver	sion	Federal	4000 \$	18,000,000				
			TOTAL	\$	61,000,000				
	BY THE GOVERN	ING BOARD	3. District Tax Rates for Pr	rior and Budget Fiscal `	Years (A.R.S. §15-903.D.4)				
	We hereby certify that the Budget	for the Fiscal Year 2022 was			Prior FY 2021	Est. Bud	get FY 2022		
	Proposed	June 24, 2021	Primary Tax Rate:		3.9244		3.7794		
	Adopted	July 12, 2021	Secondary Tax Rates:						
	Revised		M&O Override		1.9631		1.9017		
	-	Date	Special Program Over	ride					
			Capital Override						
			Class A Bonds						
			Class B Bonds						
			CTED		0.0500		0.0500		
			Desegregation						
			Total Secondary Tax Rat	te	2.0131		1.9517		
_			TOTAL BUDGETED EXP	ENDITURES AND A	GGREGATE SCHOOL DIS	STRICT BUDGET	LIMIT (A.R.S.	§15-905	.H)
-						Budgeted	Expenditures]	Budget Limit
_			1. Maintenance and Operat	tion Fund (from pages	1, line 30 and 7, line 11)	\$	39,335,264	\$	39,335,264
_	SIGNED	SIGNED	2. Unrestricted Capital Fun	5,075,047	\$	5,075,047			
			3. Federal Projects Other Than Impact Aid (from Budget, page 6, Federal Projects, line 18 minus line 16) \$						
•	The FY 2022 budget file for the version	described above will be uploaded via	4. Total Aggregate School	District Budget Limit (sum of lines 1 through 3)			\$	70,134,151
t	the Common Logon on ADE's website	by July 13, 2021 .							
		Type the Date as MM/DD/YYYY	AVERAGE TEACHER SA	LARIES (A.R.S. §15-	- <u>903.E)</u>				
			1. Average salary of all tead	chers employed in FY	2022 (budget year)			\$	56,242
			2. Average salary of all tead	chers employed in FY	2021 (prior year)			\$	56,242
Sup	perintendent Signature	Business Manager Signature	3. Increase in average teach	her salary from the prio	or year			\$	0
			4. Percentage increase						0%
	Fernando Parra	Adelmo Sandoval	This includs base salary avera	age plus CSF, Instructi	onal improvement, Cert-Reclu	tment Retentionand (One-time Payme	ent	
Superinte	endent Name (Typed Name)	Business Manager Name (Typed Name)	-						
District Contact En	nployee:	Adelmo Sandoval							
Telephone:	520-397-7942	Email: <u>asandoval@nusd.k12.az.us</u>	5. Average salary of all teac					\$	44,300
			Total percentage increase	e in average teacher sal	lary since FY 2018			\$	27%

COUNTY Santa Cruz

DISTRICT CONTACT INFORMATION

	Prefix	First Name	Last Name	Email Address	Telephone Number Extension
Superintendent	Mr.	Fernando	Parra	fparrsa@nusd.k12.az.us	520-397-7917
Executive Assistant to Superintendent	Mrs.	Agelina	Canto	acanto@nusd.k12.az.us	520-397-7907
Chief Financial Officer	Mr.	Adelmo	Sandoval	asandoval@nusd.k12.az.us	520-397-7942
Business Manager 1	Mr.	Adelmo	Sandoval	asandoval@nusd.k12.az.us	520-397-7942
Business Manager 2					
Business Consultant					
School District Employee Report (SDER) Coordinator	Mrs.	Mayra	Zuniga	mzuniga@nusd.k12.az.us	520-397-7902
SPED Data Reporting Coordinator	Mrs.	Judith	Jimenez	jmendoza@niusd.k12.az.us	520-397-7913
AzEDS/ADM Data Coordinator	Mrs.	Roxana	Zepeda	rzepeda@nusd.k12.az.us	520-397-7904
Transportation Data Reporting Coordinator	Mr.	Adelmo	Sandoval	asandoval@nusd.k12.az.us	520-397-7942
CTE Coordinator	Mrs.	Irma	Fontes	ifontes@nusd.k12,az,us	520-397-7940
Poverty Coordinator	Mrs.	Kathy	Scott	ksacott@nisd.k12.az.us	520-397-7940
Assessments Coordinator	Mrs.	Agelina	Canto	acanto@nusd.k12.az.us	520-397-7907
Curriculum Coordinator	Mrs.	Agelina	Canto	acanto@nusd.k12.az.us	520-397-7907
Information Technology (IT) Director	Mr.	Alejandro	Lopez	alopez@nusd.k12.az.us	520-397-7916
Bookstore Manager	Mr.	Adelmo	Sandoval	asandoval@nusd.k12.az.us	520-397-7942
Governing Board Member	Mr.	Cesar	Lopez	clopez@niusd.k12.az.us	520-397-7940
Governing Board Member	Dr.	Marcelino	Varona	mvarona@niusd.k12.az.us	520-397-7940
Governing Board Member	Mr.	Manuel	Ruiz	mruiz@nusd.k12.az.us	520-397-7940
Governing Board Member	Mr.	Greg	Lucero	glucero@nusd.k12.az.us	520-397-7940
Governing Board Member	Mr.	Robert	Rojas	rrojas@nusd.k12.az.us	520-397-7940
Governing Board Member					
Governing Board Member					
Governing Board Member					
Governing Board Member					

SELECT from Dropdown	
Pearson (Connexus)	
Infinite Visions	
In Touch	
www.nusd.k12.az.us	

Student Information Systems (SIS) Vendor

Accounting Information System

Bookstore Cash Receipting System

District's website home page address

DISTRICT NAME Nogales Unified School District

COUNTY Santa Cruz

CTD NUMBER 120201000

VERSION Adopted

DISTRICT NAME Nogales Unified School Di	Istrict			COUNTY			CID NUMBER	120201000		VERSION	Adop
FUND 001 (M&O)					MAIN	FENANCE ANI	D OPERATION	(M&O) FUND			
					Employee	Purchased			Total	5	
		F	ГЕ	Salaries	Benefits	Services	Supplies	Other	Prior	Budget	%
Expenditures		Prior	Budget			6300, 6400,			FY	FY	Increase/
		FY	FY	6100	6200	6500	6600	6800	2021	2022	Decrease
00 Regular Education											
1000 Instruction	1.	0.00		19,207,197	2,085,146	31,525	234,681	12,320	18,730,275	21,570,869	15.2%
2000 Support Services											
2100 Students	2.	0.00		1,077,386	299,725	15,863	20,909	0	1,413,883	1,413,883	0.0%
2200 Instructional Staff	3.	0.00		380,948	107,500	14,412	2,807	3,520	509,187	509,187	0.0%
2300 General Administration	4.	0.00		200,268	60,407	29,959	3,475	10,889	304,998	304,998	0.0%
2400 School Administration	5.	0.00		1,434,735	394,433	5,000	32,456	4,031	1,870,655	1,870,655	0.0%
2500 Central Services	6.	0.00		796,101	253,339	366,597	61,766	6,999	1,484,802	1,484,802	0.0%
2600 Operation & Maintenance of Plant	7.	0.00		2,300,202	726,642	1,259,628	1,446,879	3,952	5,737,303	5,737,303	0.0%
2900 Other	8.	0.00		0	0	0	0	0	0	0	0.0%
3000 Operation of Noninstructional Services	9.	0.00		185,834	58,599	0	0	0	244,433	244,433	0.0%
10 School-Sponsored Cocurricular Activities	10.	0.00		175,170	44,419	24,378	9,311	25,550	278,828	278,828	0.0%
20 School-Sponsored Athletics	11.	0.00		303,177	67,945	15,523	32,349	74,472	493,466	493,466	0.0%
30 Other Instructional Programs	12.	0.00			0	0	0	0	0	0	0.0%
00, 800, 900 Other Programs	13.	0.00							0	0	0.0%
Regular Education Subsection Subtotal (lines 1-13)	14.	0.00	0.00	26,061,018	4,098,155	1,762,885	1,844,633	141,733	31,067,830	33,908,424	9.1%
00 and 300 Special Education											
1000 Instruction	15.	0.00		2,160,468	883,065	106,933	11,083	150	3,161,699	3,161,699	0.0%
2000 Support Services											
2100 Students	16.	0.00		488,173	136,377	20,587	7,889	9,193	662,219	662,219	0.0%
2200 Instructional Staff	17.	0.00		52,411	18,846	2,662			73,919	73,919	0.0%
2300 General Administration	18.	0.00							0	0	0.0%
2400 School Administration	19.	0.00							0	0	0.0%
2500 Central Services	20.	0.00							0	0	0.0%
2600 Operation & Maintenance of Plant	21.	0.00							0	0	0.0%
2900 Other	22.	0.00							0	0	0.0%
3000 Operation of Noninstructional Services	23.	0.00							0	0	0.0%
Subtotal (lines 15-23)	24.	0.00	0.00	2,701,052	1,038,288	130,182	18,972	9,343	3,897,837	3,897,837	0.0%
00 Pupil Transportation	25.	0.00				1,302,533	1,620		1,304,153	1,304,153	0.0%
10 Desegregation (from Districtwide Desegregation											
Budget, page 2, line 44)	26.	0.00	0.00	0	0	0	0	0	0	0	0.0%
30 Dropout Prevention Programs	27.	0.00							0	0	0.0%
40 Joint Career and Technical Education and Vocational											
Education Center	28.	0.00	0.00	0	0	0	0	0	0	0	0.0%
50 K-3 Reading Program	29.	0.00		179,880	44,970				224,850	224,850	0.0%
Total Expenditures (lines 14, and 24-29)											
(Cannot exceed page 7, line 11)	30.	0.00	0.00	28,941,950	5,181,413	3,195,600	1,865,225	151,076	36,494,670	39,335,264	7.8%


The district has budgeted an amount in the M&O Fund equal to the General Budget Limit as calculated on page 7 of 8.

COUNTY Santa Cruz

SPECIAL EDUCATION PROGRAMS BY TYPE (M&O Fund Programs 200 and 300)

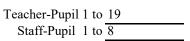
(A.R.S. §§ 15-761 and 15-903)	Prior FY	Budget FY
1. Total All Disability Classifications	2,780,230	2,930,230
2. Gifted Education	181,089	181,089
3. Remedial Education	77,614	77,612
4. ELL Incremental Costs	559,628	559,628
5. ELL Compensatory Instruction	0	0
6. Vocational and Technical Education (non-CTED)	0	0
7. Career Education (non-CTED)	0	0
8. Career Technical Education (CTED)	299,276	149,278
9. Total (lines 1 through 8. Must equal		
total of line 24, page 1)	3,897,837	3,897,837
	B	

10. IEP required pupil transportation costs coded within Program 400



Proposed Ratios for Special Education

(A.R.S. §§15-903.E.1 and 15-764.A.5)



Estimated FTE Certified Employees

(A.R.S. §15-903.E.2)	Prior FY	Budget FY
Number of FTE - Certified Employees	318.00	318.00
Number of FTE - Certified Purchased Services Personnel		

Expenditures Budgeted for A	udit Services	
M&O Fund - Nonfederal	6350	46500
All Funds - Federal	6330	

FY 2022 Performance Pay (A.R.S. §15-920)

Amount Budgeted in M&O Fund for a Performance Pay Component

\$ 100,000

Do not report budgeted amounts for the Performance Pay Component of the Classroom Site Fund on this line.

Expenditures Budgeted in the M&O Fund for Food Service

Amount budgeted in M&O for Food Service (Fund 001, Function 3100) \$ 130,000 (This amount will be used to determine district compliance with state matching requirements pursuant to Code of Federal Regulations (CFR) Title 7, §210.17(a)]

DISTRICT NAME Nogales Uni	fied School District		COUNTY	Santa Cruz			CTD NUMBER	120201000	VERSI	ON Adopted
FUND 010 (CSF)				CLASSRO	OM SITE FUND (CSF)				
						Debt Service	Tot	als	%	
Expenditures	Salaries	Employee Benefits	Purchased Services	Supplies	Property	and Miscellaneous	Prior FY	Budget FY	Increase/	
	6100	6200	6300, 6400, 6500	6600	6700	6800	2021	2022	Decrease	
1000 Instruction	1. 4,506,959	1,126,740					4,049,417	5,633,699	39.1% 1.	
2100 Support Services - Students	2.						0	0	0.0% 2.	
2200 Support Services - Instructional Staff	3.						0	0	0.0% 3.	
2300 Support Services - General Administration	4.						0	0	0.0% 4.	
2500 Central Services	5.						0	0	0.0% 5.	
3300 Community Services Operations	6.						0	0	0.0% 6.	
4000 Facilities Acquisition and Construction	7.							0	7.	
5000 Debt Service	8.							0	8.	
Total Expenditures (lines 1-8)	9. 4,506,959	1,126,740	0	0	0	0	4,049,417	5,633,699	39.1% 9.	

The district has budgeted an amount in Fund 010 equal to the Classroom Site Fund Budget Limit as calculated below.

Classroom Site Fund Budget Limit Calculation								
FY 2021 Classroom Site Fund Budget Limit (from FY 2021 latest revised Budget, page 8, line B.7)	10.	4,049,417						
FY 2021 Actual Expenditures (For budget adoption use actual expenditures to date plus estimated expenditures through fiscal year-end.)	11.	3000000						
Unexpended Budget Balance (line 8 minus 9)	12.	1,049,417						
Interest Earned in the Classroom Site Fund in FY 2021	13.	600						
FY 2022 Classroom Site Fund Allocation (provided by ADE, based on \$733)	14.	4583682						
Adjustments to FY 2022 Classroom Site Fund Budget Limit (1)	15.	0						
FY 2022 Classroom Site Fund Budget Limit (Sum of lines 10 through 14) (2)	16.	5633699						

This line may be used to recapture lost CSF budget capacity that resulted from underbudgeting in prior fiscal years.
 The amounts budgeted on line 7 cannot exceed the respective amounts on this line.

FUND 610 (UCO)				UN	RESTRICTE	D CAPITAL O	UTLAY (UCO)	FUND		
			Library Books, Textbooks,					Total	s	
			& Instructional		Redemption of		All Other	Prior	Budget	%
Expenditures		Rentals	Aids (2)	Property (2)	Principal (3)	Interest (4)	Object Codes	FY	FY	Increase/
		6440	6641-6643	6700	6831, 6832	6841, 6842, 6850	(excluding 6900)	2021	2022	Decrease
Unrestricted Capital Outlay Override (1)	1.							0	0	0.0% 1
Unrestricted Capital Outlay Fund 610 (6)										
1000 Instruction	2.		3,907,101	500,000				5,313,190	4,407,101	-17.1% 2
2000 Support Services										
2100, 2200 Students and Instructional Staff	3.			10,000				10,000	10,000	0.0% 3
2300, 2400, 2500, 2900 Administration	4.			30,000				30,000	30,000	0.0% 4
2600 Operation & Maintenance of Plant	5.			127,946				127,946	127,946	0.0% 5
2700 Student Transportation	6.			500,000				0	500,000	6
3000 Operation of Noninstructional Services (5)	7.							0	0	0.0% 7.
4000 Facilities Acquisition and Construction	8.							0	0	0.0% 8
5000 Debt Service	9.							0	0	0.0% 9.
Total Unrestricted Capital Outlay Fund (lines 2-9)	10.	0	3,907,101	1,167,946	0	0	0	5,481,136	5,075,047	-7.4% 1

The district has budgeted an amount in the UCO Fund equal to the Unrestricted Capital Budget Limit as calculated on Page 8 of 8.

(1) Amounts in the Unrestricted Capital Outlay Override line 1 above must be included in the appropriate individual line items for Fund 610 and in the Budget Year Total Column.

(2) Detail by object code:

	Unrestricted Capital Outlay							
6641 Library Books 6642 Textbooks 6643 Instructional Aids 673X Furniture and Equipment 673X Vehicles	\$ 1,313,190 2,500,000 1,000,000 1,000,000 500,000		(6) Expenditures, in Program as des		I in the Unrestricted Capital Outlay Fund on 8. §15-211.	lines2-9 for the K-3	Reading	
673X Tech Hardware & Software(3) Includes principal on Capital Eq(4) Includes interest on Capital Equi		\$ \$, principal on capital leases of , interest on capital leases of 	\$ \$, and principal on bonds of , and interest on bonds of 	\$ \$	<u> </u>	

(5) Expenditures Budgeted in Unrestricted Capital Outlay (UCO) Fund for Food Service

compliance with state matching requirements pursuant to CFR Title 7, §210.17(a)]

Enter the amount budgeted in UCO for Food Service [Amount will be used to determine district

DISTRICT NAME Nogales Unified School District

COUNTY Santa Cruz

CTD NUMBER 120201000

VERSION Adopted

OTHER FUNDS—REQUIRED CAPITAL EXPENDITURE DETAIL [(A.R.S. §15-904.(B)]

Expenditures		UNRESTRICTED CAPITAL OUTLAY Fund 610		BOND BUILDING Fund 630		NEW SCHOOL FACILITIES Fund 695		ADJACEN Fund (NT WAYS 520 (2)
		Prior FY	Budget FY	Prior FY	Budget FY	Prior FY	Budget FY	Prior FY	Budget FY
Total Fund Expenditures	1.	5,481,136	5,075,047	0		0		6,000	6,000
Select Object Codes Detail (1)									
6150 Classified Salaries	2.	0		0		0		0	
6200 Employee Benefits	3.	0		0		0		0	
6450 Construction Services	4.	0		0		0		6,000	6,000
6710 Land and Improvements	5.	0		0		0		0	
6720 Buildings and Improvements	6.	0		0		0		0	
673X Furniture and Equipment	7.	1,000,000	1,000,000	0		0		0	
673X Vehicles	8.	0	500,000	0		0		0	
673X Technology Hardware & Software	9.	167,946	167,946	0		0		0	
6831, 6832 Redemption of Principal	10.	0		0		0		0	
6841, 6842, 6850, 6860 Interest and Debt-Issuance Costs	11.	0		0		0		0	
Total (lines 2-11)	12.	1,167,946	1,667,946	0	0	0	0	6,000	6,000
Fotal amounts reported on lines 2-11 above for:									
Renovation	13.	0		0				0	6,000
New Construction	14.	0		0		0		0	
Other	15.	1,167,946	1,667,946	0		0		6,000	
Total (lines 13-15, must equal line 12)	16.	1,167,946	1,667,946	0	0	0	0	6,000	6,000

(1) Lines 2-11 may not include all budgeted expenditures of the fund. Total budgeted expenditures for each fund should be included on Line 1.

(2) Amount budgeted on line 1 for the Adjacent Ways Fund that will result in a tax levy in FY 2022

SPECIAL PROJECTS

			F	ГЕ	TOTAL ALL F	FUNCTIONS
FEDI	ERAL PROJECTS	F	Prior FY	Budget FY	Prior FY	Budget FY
1.	100-130 ESEA Title I - Helping Disadvantaged Children	6000	0.00	Ŭ .	3,094,400	2,466,199
2.	140-150 ESEA Title II - Prof. Dev. and Technology	6000	0.00		0	0
3.	160 ESEA Title IV - 21st Century Schools	6000	0.00		0	0
4.	170-180 ESEA Title V - Promote Informed Parent Choice	6000	0.00		353,888	249,548
5.	190 ESEA Title III - Limited Eng. & Immigrant Students	6000	0.00		268,777	203,945
6.	200 ESEA Title VII - Indian Education	6000	0.00		0	0
7.	210 ESEA Title VI - Flexibility and Accountability	6000	0.00		0	0
8.	220 IDEA Part B	6000	0.00		1,365,296	938,684
9.	230 Johnson-O'Malley	6000	0.00		0	
10.	240 Workforce Investment Act	6000	0.00		0	
11.	250 AEA - Adult Education	6000	0.00		0	
12.	260-270 Vocational Education - Basic Grants	6000	0.00		426,131	366,830
13.	280 ESEA Title X - Homeless Education	6000	0.00		0	
14.	290 Medicaid Reimbursement	6000	0.00		250,000	250,000
15.	374 E-Rate	6000	0.00		200,000	350,000
16.	378 Impact Aid	6000	0.00		0	0
17.	300-399 Other Federal Projects (Besides E-Rate & Impact Aid)	6000	0.00		9,431,378	20,898,634
18.	Total Federal Project Funds (lines 1-17)		0.00	0.00	15,389,870	25,723,840
STAT	TE PROJECTS	Ē				
19.	400 Vocational Education	6000	0.00		55,000	32,000
20.	410 Early Childhood Block Grant	6000	0.00		0	0
21.	420 Ext. School Yr Pupils with Disabilities	6000	0.00		0	0
22.	425 Adult Basic Education	6000	0.00		0	0
23.	430 Chemical Abuse Prevention Programs	6000	0.00		0	0
24.	435 Academic Contests	6000	0.00		0	0
25.	450 Gifted Education	6000	0.00		5,000	0
26.	456 College Credit Exam Incentives	6000	0.00		25,000	24,000
27.	457 Results-based Funding	6000	0.00		1,076,421	1,000,000
28.	460 Environmental Special Plate	6000	0.00		0	0
29.	465-499 Other State Projects	6000	0.00		442,013	344,296
30.	Total State Project Funds (lines 19-29)		0.00	0.00	1,603,434	1,400,296
31.	Total Special Projects (lines 18 and 30)	[0.00	0.00	16,993,304	27,124,136
INST	RUCTIONAL IMPROVEMENT FUND (020)		Prior	FY	Budget FY	
1.	Teacher Compensation Increases	6000		55,981	55,981 1	
2.	Class Size Reduction	6000		0	0 2	
3.	Dropout Prevention Programs (M&O purposes)	6000		180,269	180,269 3	5.
4.	Instructional Improvement Programs (M&O purposes)	6000		0	0 4	l.
3.	Dropout Prevention Programs (M&O purposes)	6000		180,269	180,269 3	8.

236,250

5. Total Instructional Improvement Fund (lines 1-4)

9 956 & 957 Printshop & transportation 4. (1) From Supplement, line 10 and line 20, respectively.

	Prior FY	Budget FY	
6000	25,000	25,000	1.
6000	0	0	2.
6000	0	0	3.
6000	15,000	15,000	4.
6000	4,000,000	4,000,000	5.
6000	30,000	30,000	6.
6000	130,000	130,000	7.
6000	500,000	500,000	8.
6000	200,000	200,000	9.
6000	265,800	265,800	10.
6000	0	0	11.
6000	0	0	12.
6000	0	0	13.
6000	15,000	15,000	14.
6000	0	0	15.
6000	40,000	40,000	16.
6000	470,000	470,000	17.
6000	100,000	100,000	18.
6000	0	0	19.
6000	5,000	60,000	20.
6000	0	0	21.
6000	15,000	15,000	22.
6000	900,000	900,000	23.
6000	35,000	35,000	24
6000	0	0	25.
6000	0	0	26.
6000	0	0	27.
6000	475,000	475,000	28.
6000	0	0	29.
6000	500,000	500,000	30.
6000	0	0	31.
6000	0	0	32.
6000	750,000	750,000	33.
6000	4,700,000	5,000,000	34.

6000	0	0	1.
6000	0	0	2.
6000		0	3.
6000	250,000	250,000	4.

(2) Indicate amount budgeted in Fund 500 for M&O purposes

236,250

COUNTY Santa Cruz

CTD NUMBER 120201000

050 County, City, and Town Grants

071 English Language Learner (1)

526 Extracurricular Activities Fees Tax Credit

535 Career & Technical Education Projects

072 Compensatory Instruction (1)

500 School Plant (2) 510 Food Service

520 Community School

525 Auxiliary Operations

530 Gifts and Donations

550 Insurance Proceeds

565 Litigation Recovery

585 Insurance Refund

595 Advertisement

660 Condemnation

700 Debt Service

850 Student Activities

9 Self-Insurance

9 OPEB

575 Unemployment Insurance

590 Grants and Gifts to Teachers

596 Career Technical Education

650 Gifts and Donations-Capital

665 Energy and Water Savings

691 Building Renewal Grant

597 Arizona Industry Credentials Incentive

639 Impact Aid Revenue Bond Building

686 Emergency Deficiencies Correction

720 Impact Aid Revenue Bond Debt Service

Other 855& 856 Employee Ins Ins Prog PEB **INTERNAL SERVICE FUNDS 950-989**

955 Intergovernmental Agreements

515 Civic Center

540 Fingerprint 545 School Opening

555 Textbooks

570 Indirect Costs

580 Teacherage

VERS

Adopted

OTHER FUNDS

1.

2.

3.

4.

5.

6.

7.

8.

9.

10.

11.

12.

13.

14.

15.

16.

17.

18.

19.

20.

21.

22.

23.

24.

25.

26.

27.

28.

29.

30.

31.

32.

33.

34.

1.

2.

3.

CTD NUMBER 120201000 VERSION

Adopted

CALCULATION OF FY 2022 GENERAL BUDGET LIMIT

		(A.R.S. §	15-947.C)				
				:	A. Maintenance and Operation		B. Unrestricted Capital Outlay
	2022 Revenue Control Limit (RCL)						
(fro	m APOR55 tab, page 4)	\$	30,890,011	\$	30,890,011	\$	0
*2. (a)	FY 2022 District Additional Assistance (DAA) (from APOR55 tab, page 5)	\$	2,557,852				
(b)	DAA Adjustment (from APOR55 tab, page 5)	\$	0				
(c)	Total DAA (line 2.a plus 2.b)	\$	2,557,852	haga			2,557,852
	2022 Override Authorization (A.K.S. §§15-481 and 15-482 or n applies, see Calculations page, Calculation of Maximum Ove						
	a Small School Adjustment, line 6 and Calculation of Small Sch						
6)		5	,				
(a)	Maintenance and Operation				2,590,083		
(b)	Unrestricted Capital Outlay						
(c) *4 Sm	Special Program all School Adjustment for Districts with a Student Count of 125	or less in K	-8 or 100 or less				
	-12 (A.R.S. §15-949) (Up to \$50,000 if no election is chosen for						
	culations page, Calculation of Small School Adjustment Phase I	-					
*5. Tui	tion Revenue (A.R.S. §§15-823 and 15-824)						
Loc	al (Do not include full-day kindergarten or summer school tuit	tion)					
(a)	Individuals and Other Private Sources				50,000		4,059
(b)	Other Arizona Districts Out-of-State Districts and Other Governments				302,244		32,000
(c)							
Stat	Certificates of Educational Convenience (A.R.S. §§15-825, 1:	5-825.01. ar	d 15-825.02)				
	e Assistance (A.R.S. §15-976) and Special Ed. Voucher Payme		·				
	rease Authorized by County School Superintendent for Accomm						
	to exceed amount on Calculations page, Calculation of M&O I						
	ryforward, line 15(e)] (A.R.S. §15-974.B)	-					
	get Increase for:						
(a)	Desegregation Expenditures (A.R.S. §15-910.G-K) Tuition Out Debt Service (from Calculations page, Calculation		Out fair				
* (b)	High School Students, line 5) (A.R.S. §15-910.M)	n of Tultion	Out for		0		
* (c)	Budget Balance Carryforward (from Calculations page, Calcu	ulation of Ma	&O Fund Budget		0		
	Balance Carryforward, line 13) (A.R.S. §15-943.01)				5,500,000		
(d)	Dropout Prevention Programs (Laws 1992, Ch. 305, §32 and	Laws 2000,	Ch. 398, §2)		· · ·		
(e)	Registered Warrant or Tax Anticipation Note Interest Expens	se Incurred i	1				
	FY 2020 (A.R.S. §15-910.N)						
* (f)	Joint Career and Technical Education and Vocational Educati	ion Center (A	A.R.S. §15-910.01)				
* (g)	FY 2021 Performance Pay Unexpended Budget Carryforward	l (from Calc	ulation page,				
	Calculation of M&O Fund Budget Balance Carryforward, line		S. §15-920)		0		
	Assessed Valuation Judgments (A.R.S. §§42-16213 and 42-16	· ·	15.000				
* (i)	Transportation Revenues for Attendance of Nonresident Pupil ustment to the General Budget Limit (A.R.S. §§15-272, 15-905						
	ude year(s) and descriptions, as applicable.	, 1 <i>3-9</i> 10.	02, aliu 15-915)				
(a)	Prior Year Over Expenditures/Resolutions:						
	Decrease for Transfer from M&O to Energy and Water Savin	os Fund					
(0) (c)	Increase for Energy and Water Savings Fund Transfer to M&	-			(374,319)		
(d)	Noncompliance Adjustment	0			(371,317)		
(e)	ADM/Transportation Audit Adjustment						
(f)	Other:						
	mated Allocation of Additional Funding (2016 Prop 123 & Law	ws 2015, 1st	S.S., Ch. 1, §6)		377,245		
	2022 General Budget Limit (column A, lines 1 through 10)						
	R.S. §15-905.F) (page 1, line 30 cannot exceed this amount)			\$	39,335,264		
	al Amount to be Used for Capital Expenditures (column B, line: R.S. §15-905.F) (to page 8, line A.11)	s l through	10)			\$	2 502 011
(A.	N.S. 515-705.1 / (10 page 0, 1110 A.11)					φ 	2,593,911

* Subject to adjustment prior to May 15 as allowed by A.R.S. Revisions are described in the instructions for these lines, as needed.

Nogales Unified School District

DISTRICT NAME

COUNTY Santa Cruz

CALCULATION OF FY 2022 UNRESTRICTED CAPITAL BUDGET LIMIT AND CLASSROOM SITE FUND BUDGET LIMIT (A.R.S. §15-947.D and A.R.S. §15-978)

UNRESTRICTED CAPITAL BUDGET LIMIT

1. FY 2021 Unrestricted Capital Budget Limit (UCBL)	
(from FY 2021 latest revised Budget, page 8, line A.12)	\$ 5,481,136
2. Total UCBL Adjustment for prior years as notified by ADE on BUDG75 report (For budget	
adoption, use zero.)	\$
3. Adjusted Amount Available for FY 2021 Capital Expenditures (line A.1 + A.2)	\$ 5,481,136
4. Amount Budgeted in Fund 610 in FY 2021	
(from FY 2021 latest revised Budget, page 4, line 10)	\$ 5,481,136
5. Lesser of line A.3 or the sum of line A.4 and any positive adjustment on line A.2	\$ 5,481,136
6. FY 2021 Fund 610 Actual Expenditures (For budget adoption use actual expenditures	
to date plus estimated expenditures through fiscal year-end.)	\$ 3,000,000
7. Unexpended Budget Balance in Fund 610 (line A.5 minus A.6) If negative, use zero in	
calculation, but show negative amount here in parentheses.	\$ 2,481,136
8. Interest Earned in Fund 610 in FY 2021	\$
9. Monies deposited in Fund 610 from School Facilities Board for donated land (A.R.S. §15-2041.F)	\$
10. Adjustment to UCBL for FY 2022 (A.R.S. §15-905.M) Include year(s) and descriptions, as applicable.	
(a) Prior Year Over Expenditures/Resolutions:	
	\$
(b) ADM/Transportation Audit Adjustment	\$
(c) Other:	\$
11. Amount to be Used for Capital Expenditures (from page 7, line 12)	\$ 2,593,911
12. FY 2022 Unrestricted Capital Budget Limit (lines A.7 through A.11) (1)	\$ 5,075,047

(1) The amount budgeted on page 4, line 10 cannot exceed this amount.

SUPPLEMENT TO SCHOOL DISTRICT ANNUAL EXPENDITURE BUDGET FOR DISTRICTS THAT BUDGET FOR ENGLISH LANGUAGE LEARNERS (A.R.S. §§15-756.04 and 15-756.11)

					Employee	Purchased				Tc	otals	
English Language Learners Supplement		FTE		Salaries	Benefits	Services	Supplies	Property	Other	Prior	Budget	%
			Budget			6300, 6400,				FY	FY	Increase/
Expenditures	F	FY	FY	6100	6200	6500	6600	6700	6800	2021	2022	Decrease
English Language Learner Fund 071 (A.R.S. §15-756.04)												
1000 Instruction	1.	0.00								0	0	0.0%
2000 Support Services												
2100 Students	2.	0.00								0	0	0.0%
2200 Instructional Staff	3.	0.00								0	0	0.0%
2300 General Administration	4.	0.00								0	0	0.0%
2400 School Administration	5.	0.00								0	0	0.0%
2500 Central Services	6.	0.00								0	0	0.0%
2600 Operation & Maintenance of Plant	7.	0.00								0	0	0.0%
2700 Student Transportation	8.	0.00								0	0	0.0%
2900 Other	9.	0.00								0	0	0.0%
Total (lines 1-9) (to Budget, page 6, Other Funds, line 2)	10.	0.00	0.00	0	0	0	0		0	0	0	0.0%
Compensatory Instruction Fund 072 (A.R.S. §15-756.11)												
1000 Instruction	11.	0.00								0	0	0.0%
2000 Support Services												
2100 Students	12.	0.00								0	0	0.0%
2200 Instructional Staff	13.	0.00								0	0	0.0%
2300 General Administration	14.	0.00								0	0	0.0%
2400 School Administration	15.	0.00								0	0	0.0%
2500 Central Services	16.	0.00								0	0	0.0%
2600 Operation & Maintenance of Plant	17.	0.00								0	0	0.0%
2700 Student Transportation	18.	0.00								0	0	0.0%
2900 Other	19.	0.00								0	0	0.0%
Total (lines 11-19) (to Budget, page 6, Other Funds, line 3)	20.	0.00	0.00	0	0	0	0		0	0	0	0.0%

SUMMARY OF SCHOOL DISTRICT PROPOSED EXPENDITURE BUDGET

CTD NUMBER120201000VERSIONAdopted

I certify that the Budget of	Nogales Unified School	District,	Santa Cruz	County for fiscal year 2022 was officially
proposed by the Governing Boar	rd on, June 24, 2021, an	nd that the complete Proposed	Expenditure Bu	dget may be reviewed by contacting
Adelmo Sandoval	at the District Office, telephone	520-397-7942	during normal	business hours.

				President of the Governing Board	
1. Average Daily Membership:	2020 ADM	Prior Year 2021 ADM	Budget Year 2022 ADM	 Average Teacher Salaries (A.R.S. §15-903.E) Average salary of all teachers employed in FY 2022 (budget year) 	56,242
Attending	5,428.588	5,292.029		Average salary of all teachers employed in FY 2021 (prior year) Increase in average teacher salary from the prior year	56,242 0
2. Tax Rates:		Prior FY	Est. Budget FY	4. Percentage increase	0%
Primary Rate (equalization formu	la funding				
and budget add-ons not required to	be in			This includs base salary average plus CSF, Instructional improvement, Cert-Rech	utment
secondary rate)		3.9244	3.7794	Retentionand One-time Payment	
Secondary Rate (voter-approved of	overrides,				
bonds, and Career Technical Educa	ation				
Districts, and desegregation, if app	licable)	2.0131	1.9517		
3. Budgeted Expenditures and B	Budget Limit	Budgeted			
		Expenditures	Budget Limit		
Maintenance & Operation Fund	Γ	39,335,264	39,335,264		
Classroom Site Fund		5,633,699	5,633,699	5. Average salary of all teachers employed in FY 2018	44,300
Unrestricted Capital Outlay Fun	d	5,075,047		6. Total percentage increase in average teacher salary since FY 2018	27%

MAINTENANCE AND OPERATION EXPENDITURES								
	Salaries and E	Benefits	Otl		TOTAL		% Inc./(Decr.) from	
	Prior FY	Budget FY	Prior FY	Budget FY	Prior FY	Budget FY	Prior FY	
100 Regular Education								
1000 Instruction	18,451,749	21,292,343	278,526	278,526	18,730,275	21,570,869	15.2%	
2000 Support Services								
2100 Students	1,377,111	1,377,111	36,772	36,772	1,413,883	1,413,883	0.0%	
2200 Instructional Staff	488,448	488,448	20,739	20,739	509,187	509,187	0.0%	
2300, 2400, 2500 Administration	3,139,283	3,139,283	521,172	521,172	3,660,455	3,660,455	0.0%	
2600 Oper./Maint. of Plant	3,026,844	3,026,844	2,710,459	2,710,459	5,737,303	5,737,303	0.0%	
2900 Other	0	0	0	0	0	0	0.0%	
3000 Oper. of Noninstructional Services	244,433	244,433	0	0	244,433	244,433	0.0%	
610 School-Sponsored Cocurric. Activities	219,589	219,589	59,239	59,239	278,828	278,828	0.0%	
620 School-Sponsored Athletics	371,122	371,122	122,344	122,344	493,466	493,466	0.0%	
630, 700, 800, 900 Other Programs	0	0	0	0	0	0	0.0%	
Regular Education Subsection Subtotal	27,318,579	30,159,173	3,749,251	3,749,251	31,067,830	33,908,424	9.1%	
200 and 300 Special Education								
1000 Instruction	3,043,533	3,043,533	118,166	118,166	3,161,699	3,161,699	0.0%	
2000 Support Services								
2100 Students	624,550	624,550	37,669	37,669	662,219	662,219	0.0%	
2200 Instructional Staff	71,257	71,257	2,662	2,662	73,919	73,919	0.0%	
2300, 2400, 2500 Administration	0	0	0	0	0	0	0.0%	
2600 Oper./Maint. of Plant	0	0	0	0	0	0	0.0%	
2900 Other	0	0	0	0	0	0	0.0%	
3000 Oper. of Noninstructional Services	0	0	0	0	0	0	0.0%	
Special Education Subsection Subtotal	3,739,340	3,739,340	158,497	158,497	3,897,837	3,897,837	0.0%	
400 Pupil Transportation	0	0	1,304,153	1,304,153	1,304,153	1,304,153	0.0%	
510 Desegregation	0	0	0	0	0	0	0.0%	
530 Dropout Prevention Programs	0	0	0	0	0	0	0.0%	
540 Joint Career and Technical Education	-		-		-			
and Vocational Education Center	0	0	0	0	0	0	0.0%	
550 K-3 Reading Program	224,850	224,850	0	0	224,850	224,850	0.0%	
TOTAL EXPENDITURES	31,282,769	34,123,363	5,211,901	5,211,901	36,494,670	39,335,264	7.8%	

SUMMARY OF SCHOOL DISTRICT PROPOSED EXPENDITURE BUDGET (Concl'd)

	TOTAL EX	PENDITURES BY	FUND		
	Budgeted Ex	penditures	\$ Increase/(Decrease)		
Fund	Prior FY	Budget FY	from Prior FY	from Prior FY	
Maintenance & Operation	36,494,670	39,335,264	2,840,594	7.8%	
Instructional Improvement	236,250	236,250	0	0.0%	
English Language Learner	0	0	0	0.0%	
Compensatory Instruction	0	0	0	0.0%	
Classroom Site	4,049,417	5,633,699	1,584,282	39.1%	
Federal Projects	15,389,870	25,723,840	10,333,970	67.1%	
State Projects	1,603,434	1,400,296	(203,138)	-12.7%	
Unrestricted Capital Outlay	5,481,136	5,075,047	(406,089)	-7.4%	
New School Facilities	0	0	0	0.0%	
Adjacent Ways	6,000	6,000	0	0.0%	
Debt Service	0	0	0	0.0%	
School Plant Fund	15,000	15,000	0	0.0%	
Auxiliary Operations	500,000	500,000	0	0.0%	
Bond Building	0	0	0	0.0%	
Food Service	4,000,000	4,000,000	0	0.0%	
Other	8,905,800	9,260,800	355,000	4.0%	

M&O FUND SPECIAL EDUCATION PROGRAMS BY TYPE							
Program (A.R.S. §§15-761 and 15-903)	Prior FY	Budget FY					
Total All Disability Classifications	2,780,230	2,930,230					
Gifted Education	181,089	181,089					
Remedial Education	77,614	77,612					
ELL Incremental Costs	559,628	559,628					
ELL Compensatory Instruction	0	0					
Vocational and Technical Education (non-CTED)	0	0					
Career Education (non-CTED)	0	0					
Career Technical Education (CTED)	299,276	149,278					
TOTAL	3,897,837	3,897,837					

PROPOSED STAFFING SUMMARY					
Staff Type	Purchased Services Personnel FTE	Employee FTE	Total FTE	Staff-Pup	oil Ratio
Certified					
Superintendent, Principals, Other Administrators		21	21	1 to	236.9
Teachers		286	286	1 to	17.4
Other		26	26	1 to	191.3
Subtotal	0	333	333	1 to	14.9
Classified					
Managers, Supervisors, Directors		6	6	1 to	829.1
Teachers Aides		56	56	1 to	88.8
Other		162	162	1 to	30.7
Subtotal	0	224	224	1 to	22.2
TOTAL	0	557	557	1 to	8.9
Special Education					
Teacher		30	30	1 to	19.0
Staff		79	79	1 to	8.0

Rev. 5/21 Arizona Department of Education and Auditor General 8/27/2021 4:56 PM

DISTR	ICT NAME	Nogales Unified School District			CTD NUMBER	120201000
					VERSION	Adopted
		FY 2022 Truth in Taxation	on Work Sheet (A.R.S.	§15-905.01)		
1. 2.		in Taxation Base Limit (from FY 2021 TNT work discontinued programs	sheet, line 3 + line 11)	\$	0	
3.		022 TNT Base Limit		\$	0	
FY 2022	2 Budgeted Exp	enditures				mary Property Tax Rate Related to Budgeted Expenditures
4.	Desegregation	(no longer a primary levy, must be zero)		\$	0	•
5.	Dropout Preve	ntion (from page 1, line 27)			0	
6.	Joint Career an	nd Technical Education and Vocational Education C	enter		0	
7.	Small School A	Adjustment (from page 7, line 4, columns A and B)		\$	0	
Adjustn	nents for FY 202	21 Expenditures				
8.	Vocational Edu		l Education and			
		otal Actual Expenditures for programs above	\$			
		2021 original budget amounts for programs above 021 TNT work sheet, sum of lines 4, 5, and 6)		0		
	c. Expenditure	es over/(under) original budget (line 8.a minus line 8	3.b)	\$	0	
9.	Small School A					
	b. FY 2021 or	nal budget for Small School Adjustment iginal budget for Small School Adjustment (from NT work sheet, line 7)	\$ \$	0		
		er/(under) budget for Small School Adjustment (line		<u> </u>	0	
10.		s 4 through 7 and line 8.c. and line 9.c.)		\$	0	
11.	Excess over Tr	ruth in Taxation Limit (1)				
		s line 3. If negative, enter zero.)		\$	0	
12.		Levied in FY 2022 for Adjacent Ways R.S. §15-995 (from page 5, footnote 2) (1)		\$	0	
13.		Levied in FY 2022 for Liabilities in Excess pursuant to A.R.S. §15-907 (1)		\$		
Calcula	tions for Truth	in Taxation Notice				
A.	Sum of lines 1	1, 12, and 13		\$	0	
B.1.	Current Assess			\$		
В.2.	(Line 3 divideo	1 by line B.1) x \$10,000		\$	(2)	
C.1.	Sum of lines 3.	, 11, 12, and 13		\$	0	
C.2.		led by line B.1) x \$10,000		\$	(2)	

(1) If an amount on line 11, 12, or 13 is greater than zero, the district must publish a Truth in Taxation Hearing Notice as described in A.R.S. §15-905.01.

(2) \$10,000 is used in these calculations to determine the amounts to include on the truth in taxation hearing notice for a \$100,000 home, as property taxes on residential properties are levied at 10% of the assessed valuation per A.R.S. §42-15003.

DATA ENTRY SHEET

FY 2022 LEGISLATIVE AMOUNTS		
Base Level Amount (A.R.S. §15-901, as amended by Laws 2020, Ch. 49, §2)	\$ 4,390.65	
State Support Level per Route Mile (A.R.S. §15-945, as amended by Laws 2020, Ch. 49, §3)		
0.5 mile or less OR more than 1.0 mile	\$ 2.77	
More than 0.5 mile through 1.0 mile	\$ 2.27	
Qualifying Tax Rate for elementary or secondary (CTEDs use 0.05)	1.7694	

UNWEIGHTED STUDENT COUNT

All districts must complete lines 1 through 6 below.

An ustricts must complete must retrougn 6 below. Prior years ADM amounts (lines 1 and 2) are used to calculate district additional assistance (DAA), including DAA growth factor if applicable, in accordance with A.R.S. §15-961. Estimated current year ADM (lines 3 through 6) is used to calculate the Group A weighted student count included in the Base Support Level calculation on the APOR55 tab, page 4.

the	the base support level calculation on the AI OKS5 tab, page 4.						
	Prior Years ADM (A.R.S. §§15-901 and 15-961)	PSD	K-8	9-12	Total		
1.	FY 2020 100th-Day ADM				5,367.859		
<u>2.</u>	FY 2021 100th-Day ADM	18.395	3,406.455	1,802.401	5,227.251		
	Current Year ADM (A.R.S. §§15-943 and 15-808)						
<u>3.</u>	FY 2022 Estimated Non-AOI Student Count	18.525	3,199.461	1,697.074	4,915.060		
<u>4.</u>	FY 2022 Estimated AOI Full-Time Student Count			10.128	10.128		
<u>5.</u>	FY 2022 Estimated AOI Part-Time Student Count			0.037	0.037		
6.	Total FY 2022 Estimated Student Count	18.525	3,199.461	1,707.239	4,925.225		

STUDENT COUNT BY CATEGORY Student counts used to calculate the Group B weighted add-on count used in calculating the Base Support Level.

			AOI Part-
	Non-AOI	AOI Full-Time	Time Student
	Student Count	Student Count	Count
7. K-3 Reading	1,224.027		
8. K-3	1,224.027		
<u>9.</u> ELL	1,044.274		0.650
<u>10.</u> HI	1.000		
11. MD-R, A-R, and SID-R	15.000		
12. MD-SC, A-SC, and SID-SC	23.760		
13. MD-SSI	1.000		
<u>14.</u> OI-R	0.000		
<u>15.</u> OI-SC	4.000		
<u>16.</u> P-SD	5.510		
17. DD*, ED, MIID, SLD, SLI*, and OHI	459.400		1.209
<u>18.</u> ED-P	0.000		
<u>19.</u> MOID	9.000		
<u>20.</u> VI	0.000		
21. Total Add-on Count (lines 7 through 20)	4,010.998	0.000	1.859
*School aged students only	•		

ADJUSTMENTS TO BASE SUPPORT LEVEL/BASE REVENUE CONTROL LIMIT (A.R.S. §15-944.E)

K-8 9-12 1. Check box(es) if the district's schools are designated as small isolated by the State Board of Education. (A.R.S. §15-901)

Check box if the district has been approved for additional monies for teacher compensation by the State Board of Education. (A.R.S. §15-952) <u>2.</u> X

Check box if the district has been approved to provide 200 days of instruction by ADE. (A.R.S. §15-902.04)

<u>4.</u>	Adjusted FY 2022 Base Level Amount	\$4,445.53
<u>5.</u>	Actual Teacher Experience Index (TEI) from FY 2021 Teacher Experience Report (if actual TEI is less than 1.0000 use 1.0000) (A.R.S. §15-941)	1.0299
<u>6.</u>	FY 2020 actual non-federal audit expenditures from all funds (A.R.S. §15-914.F)	\$42,850.00
<u>7.</u>	FY 2020 actual federal audit expenditures from all funds	
8.	FY 2020 actual total audit expenditures from all funds (line 6 plus line 7)	\$42,850.00

TRANSPORTATION (A.R.S. §§15-816.01, 15-945, as amended by Laws 2020, Ch. 49, §3, and 15-946)

<u>1.</u>	FY 2021 Approved Daily Route Miles	1,487.00
<u>2.</u>	Number of Eligible Students Transported in FY 2021	1,655.00
<u>3.</u>	FY 2021 Annual Expenditure for Bus Tokens	\$0.00
<u>4.</u>	FY 2021 Annual Expenditure for Bus Passes	\$0.00
<u>5.</u>	Actual Route Miles traveled in July and August 2020 to Transport Pupils w/Disabilities for Extended School Year	0.00
6.	Estimated Route Miles Traveled in June 2021 to Transport Pupils w/Disabilities for Extended School Year	0.00

OTHER INFORMATION

<u>3.</u>

1. Capital Transportation Adjustment (A.R.S. §15-963.B)

	<u>a.</u>	PSD	
	b.	K-8	
	с.	9-12	
<u>2.</u>	Adjı	istment for Remote Instructional Time calculated by ADE (A.R.S. §15-901.08, leave blank for budget adoption)	
<u>3.</u>	Con	solidation/Unification Increase for Transitional Costs incurred in first year (A.R.S. §§15-912 and 15-912.01)	

ASSESSED PROPERTY VALUATIONS

4.	2021 Primary Net Assessed Valuation (AV)	\$136,196,475
<u>5.</u>	2021 Primary Net Assessed Valuation (AV2)	
6.	2021 Salt River Project (SRP) Valuation	
7.	2021 Government Property Lease Excise Tax Assessed Valuation	

BUDGET BALANCE CARRYFORWARD (A.R.S. §15-943.01)

8. Adjustments to the General Budget Limit (from FY 2021 BUDG75, leave blank for budget adoption)	
9. FY 2021 M&O Fund actual expenditures (from FY 2021 AFR, amount will be estimated for budget adoption)	\$30,994,670.00
10. FY 2021 M&O Fund Actual Expenditures (if any) for:	
a. Special Program Override	
b. Desegregation (A.R.S. §15-910)	
c. Tuition Out Debt Service	
d. Dropout Prevention Programs	
e. Joint Career and Technical Education and Vocational Education Center (A.R.S. §15-910.01)	
f. Performance Pay (A.R.S. §15-920)	
11. Budget Balance Carryforward transferred to the School Opening Fund (if any)	

District Name Nogales Unified School District

DATA ENTRY SHEET DISTRICTS RECEIVING FEDERAL IMPACT AID REVENUES (A.R.S. §15-905.R):

 FY 2022 Impact Aid Revenue
 Impact Aid revenue deposited in FY 2022 to the Impact Aid Revenue Bond Debt Service Fund for principal and interest payments Impact Aid revenue transferred in FY 2022 to the M&O Fund to provide cash for the TRCL/TSL difference 14 Impact Aid revenue transferred in FY 2022 to the M&O Fund to reduce or eliminate taxes
 FY 2021 Ending Cash Balance in the Impact Aid Fund 15. It

DISTRICTS OPERATING UNDER THE PROVISIONS OF THE SMALL SCHOOL ADJUSTMENT (A.R.S. §15-949): <u>17.</u>

Check box if the district previously operated under a small school adjustment and no longer qualifies based on

current year ADM. The phase down limit for an override election pursuant to A.R.S. §15-481 is shown in the appropriate section of the Calculations page. If this box is checked, the district <u>must</u> complete line 18 below.

18. Enter the fiscal year that the district exceeded the allowable student counts for the first time. (A.R.S. §15-949.C and .E)	FY	
19. For unified districts that qualified for a phase down limit for K-8 or 9-12 but not both, enter 10% of the RCL attributable to		
the nonqualifying K-8 or 9-12 weighted student count as provided in A.R.S. §15-971(B)(2)(a).		

DISTRICTS NEEDING BSL ADJUSTMENT DUE TO TUITION LOSS (A.R.S. §§15-954 and 15-902.01):

Only complete this section if the district receives less tuition from a district which is inside or outside of this state because the district of residence began to offer instruction in one or more high school grade levels not previously offered.

- 20. Base year the fiscal year before the other district began to offer instruction

 21. Base year Attending ADM Grades 9-12

 FY Number of tuitioned students lost in the year after the base year due to district of residence offering instruction in Grades 9-22 12 not offered previously 23 Tuition received in base year Tuition received in fiscal year after base year 24 Check box if the district lost student count resulting from the formation of a joint unified school 25. district pursuant to A.R.S. §15-450 26. Additional number of tuitioned students lost in the second year after the base year (Type 05 districts only)27. Additional number of tuitioned students lost in the third year after the base year (Type 05 districts only)

TYPE 03 DISTRICT INFORMATION

1. High School Student Count Transported by District of Residence to District of Attendance (A.R.S. §15-951.C) 2. Tuition Out for High School Students (A.R.S. §§15-448.J, 15-842, 15-910.M, and 15-951): Attending District CTD **Tuition Out** Debt Service M&O & UCO. High School Per Pupil Per Pupil Number Count Tuition Tuition Attending District Name Use lines 2.a through 2.e for budget **adoption** (as necessary) a b d

Use lines 2.f through 2.j for budget revision (as necessary)

f.	0	0		
g.	0	0		
h.	0	0		
i.	0	0		
j.	0	0		

<u>3.</u> Check box for Type 03 districts no longer within a high school district due to the unification of the high school district. (A.R.S. §15-448.J)

ACCOMMODATION DISTRICT (TYPE 01) INFORMATION (A.R.S. §15-974)

<u>1.</u> Check box if the district offers instruction in grades 9-12. Accommodation districts only.

Only accommodation districts with a student count of more than 125 in grades K-8 or accommodation districts that offer instruction in grades 9-12 and have a student count of **more** than 100 in grades 9-12, should complete lines 2 through 4.

<u>2.</u>	Maintenance & Operation (M&O) Fund FY 2021 ending cash balance	
3.	10% of the FY 2022 RCL calculated using the district's 2021 ADM	
4.	Up to 5% of the FY 2022 RCL calculated pursuant to A.R.S. §15-482.B \$	

Τ

CALCULATIONS

CALCULATION OF SUPPORT LEVEL WEIGHTS (GROUP A WEIGHTS)

		DESIGNATED AS ISOLATED			NOT DESIGNATED AS ISOLATED		
		K-8	9-12	K-8	9-12		
Student Count 0.001-99.999							
Support Level Weight		1.559	1.669	1.399	1.559		
Student Count 100.000-499.999							
Student Count Constant		500.000	500.000	500.000	500.000		
Student Count	-	0.000	0.000	0.000	0.000		
Difference	=	0.000	0.000	0.000	0.000		
Weight Adjustment Factor	x	0.0005	0.0005	0.0003	0.0004		
Support Level Weight Increase	=	0.000	0.000	0.000	0.000		
Support Level Weight	+	1.358	1.468	1.278	1.398		
Adjusted Support Level Weight	=	0.000	0.000	0.000	0.000		
Student Count 500.000-599.999							
Student Count Constant		600.000	600.000	600.000	600.000		
Student Count	-	0.000	0.000	0.000	0.000		
Difference	=	0.000	0.000	0.000	0.000		
Weight Adjustment Factor	x	0.0020	0.0020	0.0012	0.0013		
Support Level Weight Increase	=	0.000	0.000	0.000	0.000		
Support Level Weight	+	1.158	1.268	1.158	1.268		
Adjusted Support Level Weight	=	0.000	0.000	0.000	0.000		
Student Count 600.000 or More							
Support Level Weight				1.158	1.268		
Career Technical Education District							
Support Level Weight (A.R.S. §15-943.02)					1.339		

OTHER CALCULATIONS 1. Portion of BSL/BRCL from total K-3 and total K-3 Reading weighted student counts:

K-3 \$ K-3 Reading \$ 224,165.56

0.00

2. Additional Tax in Districts Ineligible for Equalization Assistance, Amount to be Levied and Paid to the State (A.R.S. §15-992

CALCULATION OF DISTRICT ADDITIONAL ASSISTANCE (DAA) PER STUDENT COUNT AMOUNTS (A.R.S. §§15-951.C and 15-962.01) TABLE TO CALCULATE DAA PER STUDENT COUNT

		K-8		9-12
 FY 2022 Student Count (2021 ADM): .001 - 99.999 				
DAA per Student Count	\$	544.58	\$	601.24
2. FY 2022 Student Count (2021 ADM): 100.000 - 499.999				
a. Student Count Constant		500.000		500.000
b. Student Count	-	0.000	-	0.000
c. Différence	=	0.000	=	0.000
d. Weight Adjustment Factor	х	0.0003	x	0.0004
e. Support Level Weight Increase	=	0.000	=	0.000
f. Support Level Weight	+	1.278	+	1.398
g. Adjusted Support Level Weight	=	0.000	=	0.000
h. Support Level Amount	x \$	389.25	x \$	405.59
i. DAA per Student Count	= \$	0.00	= \$	0.00
3. FY 2022 Student Count (2021 ADM): 500.000 - 599.999				
a. Student Count Constant		600,000		600,000
b. Student Count	_	0.000	_	0.000
c. Difference		0.000		0.000
d. Weight Adjustment Factor	x	0.004.0	x	0.0013
e. Support Level Weight Increase	_	0.0012		0.000
f. Support Level Weight	+	1.158	+	1.268
g. Adjusted Support Level Weight	_	0.000		0.000
h. Support Level Amount	x \$		x \$	405.59
i. DAA per Student Count	= \$	0.00	= \$	0.00
1. DAA per Student Count	- 3	0.00	- 3	0.00
4. FY 2022 Student Count (2021 ADM): 600.000 or More & Career Technical Education Districts				
DAA per Student Count	\$	450.76	\$	492.94
	L		<u> </u>	

CALCULATION OF MAINTENANCE AND OPERATION (M&O) FUND BUDGET BALANCE CARRYFORWARD (A.R.S. §15-943.01) 1. General Budget Limit (GBL) (from FY 2021 latest revised Budget, page 7, line 11) 5 36.494.670.00 1. General Budget Limit (GBL) (from FY 2021 latest revised Budget, page 7, line 11)

2	Adjustments to the GBL (from FY 2021 BUDG75, amount will be zero for budget adoption)	\$ 0.00
3	. Adjusted GBL	\$ 36,494,670.00
4	. Budgeted M&O expenditures (from FY 2021 latest revised Budget, page 1, line 30, Total Budget Year Column)	\$ 36,494,670.00
5	Adjustments to the GBL (from line 2)	\$ 0.00
6	Adjusted Budgeted Expenditures	\$ 36,494,670.00
7	. Lesser of the Adjusted GBL (line 3) or the Adjusted Budgeted Expenditures (line 6)	\$ 36,494,670.00
8	FY 2021 M&O Fund actual expenditures (from FY 2021 AFR, amount will be estimated for budget adoption)	\$ 30,994,670.00
9	. Budget Balance (line 7 minus line 8) (If negative, zero is shown. Any negative amount is	
	shown here in parentheses.) \$	\$ 5,500,000.00

Note: For lines 10.a through 10.f the FY 2021 actual expenditures are deducted from the budget amount. If the result is negative, zero is shown.

10. FY 2021 Actual Expenditures:	FY 2021 Budget	Actual Unexpended Budget
a. Special Program Override	\$ 0.00 -	\$ 0.00 = \$ 0.00
b. Desegregation	\$ 0.00 -	\$ 0.00 = \$ 0.00
c. Tuition Out Debt Service	\$ 0.00 -	\$ 0.00 = \$ 0.00
d. Dropout Prevention Programs	\$ 0.00 -	\$ 0.00 = \$ 0.00
e. Joint Career and Technical Education and Vocational Education Center	\$ 0.00 -	\$ 0.00 = \$ 0.00
f. Performance Pay		\$ 0.00 = \$ 0.00
g. Total Budget Balance Deductions (lines 10.a through 10.f)	φ 0100	= \$ 0.00
11. Budget Balance after Deductions (If negative, the district does not have any budget balance to	carry forward)	\$ 5,500,000.00
12. Budget Balance Carryforward transferred to the School Opening Fund (not to exceed the lesser		\$ 5,500,000.00
11 or the FY 2021 M&O Fund ending cash balance)	l'offine	- \$ 0.00
 Actual Budget Balance Carryforward to be used in M&O Fund (for GBL calculation on page 7 	line (a)	= \$ 5,500,000.00
13. Actual Budget Balance Carrylorward to be used in M&O Fund (for OBL calculation on page /	, line s.c)	- \$ 5,500,000.00
14. Accommodation District Cash Balance Carryforward		
a. M&O Fund cash balance as of June 30, 2021		\$ 0.00
b. Actual Budget Balance Carryforward		- \$ 0.00
6 ,		$=$ $\frac{3}{2}$ 0.00
c. Remaining M&O Cash Balance		- \$ 0.00
15. Accommodation District Maximum RCL Addition that may be authorized by County School S	Superintendent:	
a. The amount on line 14.c or		\$ 0.00
b. 10% of the FY 2022 RCL calculated using the district's 2021 ADM		\$ 0.00
<u>c.</u> Up to 5% of the FY 2022 RCL calculated pursuant to A.R.S. §15-482.B	+	\$ 0.00
d. Result (line 15.b plus line 15.c)	=	\$ 0.00
e. The lesser of line 15.a or 15.d		\$ 0.00

Rev. 5/21 Arizona Department of Education and Auditor General

District Name Nogales Unified School District	County Santa Cruz	CTD Number 120201000
		Version Adopted
CALCUI	ATIONS	
CALCULATION OF THE AMOUNT AVAILAB	BLE TO BE SPENT IN THE IMPA	ACT AID FUND (A.R.S. §15-905.R)
1. FY 2022 Impact Aid Revenue		\$ 0.00
2. Impact Aid revenue deposited in FY 2022 to the Impact	Aid Revenue Bond Debt Service Fund for p	principal and interest
payments		- \$ 0.00
TRCL/TSL Difference		\$ 0.00
4. Impact Aid revenue transferred in FY 2022 to the M&O	Fund to provide cash for the TRCL/TSL dif	fference calculated on line - \$ 0.00
5. Impact Aid revenue transferred in FY 2022 to the M&O	Fund to reduce or eliminate taxes	- \$ 0.00
6. FY 2021 Ending Cash Balance in the Impact Aid Fund		+ \$ 0.00
7. FY 2022 Amount Available to be Spent in the Impact A	id Fund (on page 6, Federal Projects line 16	5) =\$ 0.00

CALCULATION OF SMALL SCHOOL ADJUSTMENT PHASE DOWN LIMIT

Applies to any district that operated under the provisions of the small school adjustment (A.R.S. §15-949.A), and exceeded the allowable student counts for the first time before FY 2000. Districts that operated under the provisions of a small school adjustment and exceeded the allowable student counts for the first time after FY 1999, should refer to the next section to calculate their maximum override.

If in FY 2022, the K-8 student count is greater than 125 but less than 154, or the 9-12 student count is greater than 100 but less than 176, the district may continue to adopt a budget using a small school adjustment on page 7, line 4 of up to \$50,000 without an election. OR if the district holds an override election as provided in A.R.S. §15-481, the district may include up to the amount calculated below on page 7, line 3(a). For purposes of small school adjustment, the FY 2022 student count is the 2021 ADM.

1. A district whose student count K-8 has exceeded 125 but is less than 154 may determine the small school adjustment phase down as follows:

a. Phase down base 150,000.00 \$ 0.000 b. FY 2022 K-8 student coun c. Small school student count limit 0.000
0.000
0.000 d. Student count above the small school limit e. Adjusted Support Level Weight (See Table I at right for calculation) f. Weighted student count above small school limit g. Base Level Amount 0.00 h Phase down reduction factor 0.00 i. Grades K-8 small school adjustment phase down limit 2. A unified or union high school district whose student count in grades 9-12 has exceeded 100 but is less than 176 may determine the small school adjustment phase down as follows: a. Phase down base b. FY 2022 9-12 student count 350,000.00 \$ 0.000 c. Small school student count limit 100.000 d. Student count above the small school limit
e. Adjusted Support Level Weight (See Table II at right for calculation)
f. Weighted student count above small school limit 0.000 0.0000.000 g. Base Level Amount h. Phase down reduction factor i. Grades 9-12 small school adjustment phase down limit 0.00 0.00🤰 For unified districts that qualified for a phase down limit for K-8 or 9-12 but not both, enter 10% of the RCL attributable to the nonqualifying K-For unified unified that quanties for a provided in A.R.S. (5-971(B)(2)(a). Allowable Small School Adjustment, subject to an election 0.00 0.00 10% of the District's Total RCL 0.00 Maximum override, subject to an election (Greater of line 4 or line 5)

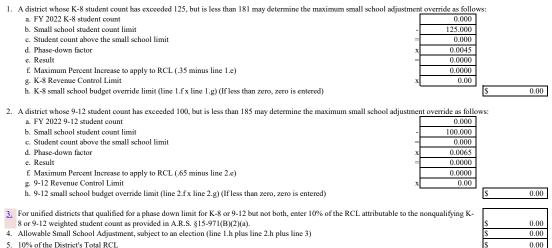
ADJUSTMENT

4.

5.

Applies to any district that operated under the provisions of a small school adjustment (A.R.S. §15-949.A) and exceeded the allowable student counts for the first time after FY 1999. Districts that operated under the provisions of the small school adjustment and exceeded the allowable student counts for the first time before FY 2000, should refer to the section above.

If in FY 2022, the K-8 student count is greater than 125 but less than 181, or the 9-12 student count is greater than 100 but less than 185, the district may hold an override election as provided in A.R.S. §15-481. The maximum amount the district may budget on Budget, page 7, line 3(a), subject to an override election, is the amount calculate below. For purposes of small school adjustment, the FY 2022 student count is the 2021 ADM. nt calculated



- Maximum override, subject to an election (Greater of line 4 or line 5)

CALCULATIONS

CALCULATION OF TUITION OUT FOR HIGH SCHOOL STUDENTS (A.R.S. §§15-448.J, 15-824, 15-910.M, and 15-951) For Common School Districts NOT within a High School District (Type 03)

LINES 1 AND 2 ARE FOR BUDGET ADOPTION Increase to the GBL for Debt Service Tuition Outside the RCL

				Α	В	С	D	
							Per Pupil Tuition in	
			Attending	Tuition Out			Excess of Debt	
			District CTD	High School	Debt Service	Debt Service	Service Limit	Increase to GBL
		Attending District Name	Number	Count	Per Pupil Tuition	Tuition Limit	(B-C)	(A x D)
a	. 0		0	0.000	0.00	0.00	0.00	0.00
b	. 0		0	0.000	0.00	0.00	0.00	0.00
с	. 0		0	0.000	0.00	0.00	0.00	0.00
d	. 0		0	0.000	0.00	0.00	0.00	0.00
e	. 0		0	0.000	0.00	0.00	0.00	0.00
f		Total Hig	h School Count:	0.000				
g		Increase to GBL for Debt Service Tuition Outside the RCL (to line 5):						0.00

2. Increase to DSL and RCL for Tuition

		E	F	
			Per Pupil	
			Tuition Incl.	
			Limited Debt	
		M&O & UCO,	Service	Increase to
		Per Pupil	(E + lesser of B	DSL and RCL
	Attending District Name	Tuition	or C)	(A x F)
a.	0	0.00	0.00	0.00
b.	0	0.00	0.00	0.00
c.	0	0.00	0.00	0.00
d.	0	0.00	0.00	0.00
e.	0	0.00	0.00	0.00
f.	Incre	ase to DSL and	RCL for Tuition:	0.00

LINES 3 AND 4 ARE FOR BUDGET REVISION Increase to the GBL for Debt Service Tuition Outside the RCL

			Α	В	С	D	
						Per Pupil Tuition in	
		Attending	Tuition Out			Excess of Debt	
		District CTD	High School	Debt Service	Debt Service	Service Limit	Increase to GBL
	Attending District Name	Number	Count	Per Pupil Tuition	Tuition Limit	(B-C)	(A x D)
a.	0	0	0.000	0.00	0.00	0.00	0.00
b.	0	0	0.000	0.00	0.00	0.00	0.00
с.	0	0	0.000	0.00	0.00	0.00	0.00
d.	0	0	0.000	0.00	0.00	0.00	0.00
е.	0	0	0.000	0.00	0.00	0.00	0.00
f.	Total High School Count: 0.000						
g.	Revised Total Increase to GBL for Debt Service Tuition Outside the RCL (to line 5):						

4. Increase to DSL and RCL for Tuition

		E	F	
			Per Pupil	
			Tuition Incl.	
			Limited Debt	
		M&O & UCO,	Service	Increase to
		Per Pupil	(E + lesser of B	DSL and RCL
	Attending District Name	Tuition	or C)	(A x F)
a.	0	0.00	0.00	0.00
b.	0	0.00	0.00	0.00
с.	0	0.00	0.00	0.00
d.	0	0.00	0.00	0.00
е.	0	0.00	0.00	0.00
f	Revised Increase to DSI	and RCL for T	uition (to line 6):	0.00

5. Adopted or Revised Increase to GBL for Debt Service Tuition Outside the RCL

6. Total Adjustment for Increase/(Decrease) in Tuition Out for High School Students after budget revision (line 4.f minus line 2.f)

CALCULATION OF ADJUSTMENT FOR TUITION LOSS AND STUDENT REVENUE LOSS PHASE-DOWN (A.R.S. §§15-954 and 15-902.01)

NOTE 1: This section is completed only if the district has indicated that it receives less tuition from a district which is inside or outside of this state because the district of residence began to offer instruction in one or more high school grade levels not previously offered.

1.	Base Year Attending ADM Grades 9-12		0.00				
2.	Factor of 5%	x	0.05				
3.	ADM loss required to qualify	=	0.000				
4.	Number of tuitioned students lost in the year after the base year due to district of residence offering instruction in						
	grades 9-12 not offered previously		0.000				
N(OTE 2: If line 3 is greater than line 4, do not complete the rest of this section. District does not qualify for an increase in the base support level	(BS	a.).				

NOTE 2: If li 3 is gre ie 4, do not complete the rest of this sec lify for an incre

Tuition received in base year Tuition received in fiscal year after base year

- 6. 7. Tuition loss (If result is less than zero, zero is entered)

- BSL Adjustment for the first year after the base year
 BSL Adjustment for the second year after the base year
 BSL Adjustment for the third year after the base year
- 11. Increase in BSL for Tuition Loss Adjustment (line 8 + line 9 + line 10)

NOTE 3: In addition to any adjustment for tuition loss received pursuant to A.R.S. §15-954, a district which loses students from its student count resulting from the formation of a joint unified school district (pursuant to A.R.S. §15-450) and does not receive tuition for those students for the budget year, may increase its BSL (A.R.S. §15-902.01).

first year factor second year factor third year factor

x

12. A district which loses at least 500 students may increase the BSL:a. By \$650,000 for the first year of the loss.b. By \$600,000 for the second year following the loss.

- by \$500,000 for the sterior year following the loss.
 c. By \$500,000 for the third year following the loss.
 d. By \$300,000 for the fourth year following the loss.
 e. By \$100,000 for the fifth year following the loss.
- 13. A union high school district may increase the BSL:
 a. By \$100,000 if it loses at least 50 students in the first year.
 b. By \$200,000 if it loses an additional 50 students in the second year.
 - c. By \$325,000 if it loses an additional 50 students in the third year.

 - d. By \$200,000 in the fourth year if it was eligible for the third year loss.
 e. By \$100,000 in the fifth year if it was eligible for the fourth year loss.

ADDITIONAL STATE AID TO EDUCATION (ASAE) INFORMATION FOR DEPARTMENT OF REVENUE (A.R.S. §

- Dropout Prevention Program (from page 1, line 27)
 Tuition-Out Debt Services (from Calculation of Tuition Out for High School Students section, lines 1.a through 1.e, column A x column B)
 Adjustment for Tuition Loss (from APOR55 tab, page 4, BSL Adjustments section)
 Liabilities in Excess of School Budget (from TNT Work Sheet, line 13)
- 4.
- 5.
- 6. 7.
- Vocational M&O Expenses (from page 1, line 28) Adjacent Ways (from TNT Work Sheet, line 12) Phase Down Small School Budget Limit Exemption (based on Calculation of Small School Adjustment Phase Down Limit

Rev. 5/21 Arizona Department of Education and Auditor General

\$ 0.00
\$ 0.00
\$ 0.00

\$	0.00
\$	0.00
\$	0.00
\$	0.00
\$	0.00
\$	0.00
§15-992)	

0.00

0.00

0.00

0.00

0.00

0.00

0.00 0.00

0.00

0.75

0.25

\$ \$

	Nogales Unified School Distric	t	Coun	ty Santa Cruz				CTD Number	120201	
		Day	sia Calaulatia	na Fou Faualizatio		asiatan as EV 2021-22		Version	Adopt	ted
		Das	sic Calculatio	ons for Equalization	n As	ssistance FY 2021-22			District Page:	1 of
n-AOI Student Counts										
Student Count	PSD	K-8	9-12	Total	_	Student Count	PSD	K-8	9-12	Total
FY 2021-22 ADM	18.525	3,199.461	1,697.074	4,915.060		FY 2020-21 ADM	18.395	3,406.455	1,802.401	5,227.251
						Support Level Weight		Weighted Student		
	Weighted Student Count FY 2021-22 ADM	_		Student Count 18.525	-	1.450	=	Count 26.861		
	Г I 2021-22 ADM	District K-8		3,199.461		1.450	=	3,704.976		
		District 9-12			x	1.268	=	2,151.890		
	SubTota			4,915.060		11200		5,883.727		
	Add-Ons	(FY 202 <mark>1-22</mark> ADM)		Student Count		Support Level Weight		Weighted Add-on Count		
	Add-Ons	(FY 2021-22 ADM) K-3 Reading		Student Count 1,224.027	x	Support Level Weight 0.040	=	Weighted Add-on Count 48.961		
	Add-Ons						= =	Add-on Count		
	Add-Ons	K-3 Reading		1,224.027	x	0.040		Add-on Count 48.961		
	Add-Ons	K-3 Reading K-3		1,224.027 1,224.027	x x	0.040 0.060	=	Add-on Count 48.961 73.442		
	Add-Ons	K-3 Reading K-3 ELL		1,224.027 1,224.027 1,044.274	x x x	0.040 0.060 0.115	=	Add-on Count 48.961 73.442 120.092		
	Add-Ons	K-3 Reading K-3 ELL HI		1,224.027 1,224.027 1,044.274 1.000	x x x x	0.040 0.060 0.115 4.771	= =	Add-on Count 48.961 73.442 120.092 4.771		
	Add-Ons	K-3 Reading K-3 ELL HI MD-R, A-R, SID-R MD-SC, A-SC, SID-SC MD-SSI		1,224.027 1,224.027 1,044.274 1.000 15.000 23.760 1.000	x x x x x x x	0.040 0.060 0.115 4.771 6.024 5.988 7.947	= = =	Add-on Count 48.961 73.442 120.092 4.771 90.360 142.275 7.947		
	Add-Ons	K-3 Reading K-3 ELL HI MD-R, A-R, SID-R MD-SC, A-SC, SID-SC MD-SSI OI-R		1,224.027 1,224.027 1,044.274 1.000 15.000 23.760 1.000 0.000	x x x x x x x x	0.040 0.060 0.115 4.771 6.024 5.988 7.947 3.158	= = = =	Add-on Count 48.961 73.442 120.092 4.771 90.360 142.275 7.947 0.000		
	Add-Ons	K-3 Reading K-3 ELL HI MD-R, A-R, SID-R MD-SC, A-SC, SID-SC MD-SSI OI-R OI-SC		1,224.027 1,224.027 1,044.274 1.000 15.000 23.760 1.000 0.000 4.000	x x x x x x x x x x	0.040 0.060 0.115 4.771 6.024 5.988 7.947 3.158 6.773		Add-on Count 48.961 73.442 120.092 4.771 90.360 142.275 7.947 0.000 27.092		
	Add-Ons	K-3 Reading K-3 ELL HI MD-R, A-R, SID-R MD-SC, A-SC, SID-SC MD-SSI OI-R OI-SC P-SD		1,224.027 1,224.027 1,044.274 1.000 15.000 23.760 1.000 0.000 4.000 5.510	x x x x x x x x x x x	0.040 0.060 0.115 4.771 6.024 5.988 7.947 3.158 6.773 3.595		Add-on Count 48.961 73.442 120.092 4.771 90.360 142.275 7.947 0.000 27.092 19.808		
	Add-Ons	K-3 Reading K-3 ELL HI MD-R, A-R, SID-R MD-SC, A-SC, SID-SC MD-SSI OI-R OI-SC P-SD DD*, ED, MIID, SLD, SL	JI*, OHI	1,224.027 1,224.027 1,044.274 1.000 15.000 23.760 1.000 0.000 4.000 5.510 459.400	x x x x x x x x x x x x x	0.040 0.060 0.115 4.771 6.024 5.988 7.947 3.158 6.773 3.595 0.093		Add-on Count 48.961 73.442 120.092 4.771 90.360 142.275 7.947 0.000 27.092 19.808 42.724		
	Add-Ons	K-3 Reading K-3 ELL HI MD-R, A-R, SID-R MD-SC, A-SC, SID-SC MD-SSI OI-R OI-SC P-SD DD*, ED, MIID, SLD, SL ED-P	JI*, OHI	1,224.027 1,224.027 1,044.274 1.000 15.000 23.760 1.000 0.000 4.000 5.510 459.400 0.000	X X X X X X X X X X X	0.040 0.060 0.115 4.771 6.024 5.988 7.947 3.158 6.773 3.595 0.093 4.822		Add-on Count 48.961 73.442 120.092 4.771 90.360 142.275 7.947 0.000 27.092 19.808 42.724 0.000		
	Add-Ons	K-3 Reading K-3 ELL HI MD-R, A-R, SID-R MD-SC, A-SC, SID-SC MD-SSI OI-R OI-SC P-SD DD*, ED, MIID, SLD, SL ED-P MOID	JI*, OHI	$\begin{array}{c} 1,224.027\\ 1,224.027\\ 1,044.274\\ 1.000\\ 15.000\\ 23.760\\ 1.000\\ 0.000\\ 4.000\\ 5.510\\ 459.400\\ 0.000\\ 9.000\\ \end{array}$	x x x x x x x x x x x x x x x x x x x	0.040 0.060 0.115 4.771 6.024 5.988 7.947 3.158 6.773 3.595 0.093 4.822 4.421		Add-on Count 48.961 73.442 120.092 4.771 90.360 142.275 7.947 0.000 27.092 19.808 42.724 0.000 39.789		
		K-3 Reading K-3 ELL HI MD-R, A-R, SID-R MD-SC, A-SC, SID-SC MD-SSI OI-R OI-SC P-SD DD*, ED, MIID, SLD, SL ED-P	J*, OHI	1,224.027 1,224.027 1,044.274 1.000 15.000 23.760 1.000 0.000 4.000 5.510 459.400 0.000	x x x x x x x x x x x x x x x x x x x	0.040 0.060 0.115 4.771 6.024 5.988 7.947 3.158 6.773 3.595 0.093 4.822		Add-on Count 48.961 73.442 120.092 4.771 90.360 142.275 7.947 0.000 27.092 19.808 42.724 0.000		

CTD Number 120201000 District Name Nogales Unified School District County Santa Cruz Adopted Version **Basic Calculations For Equalization Assistance FY 2021-22 District Page:** 2 of 6 AOI Full Time Student Counts Student Count PSD K-8 9-12 Total Student Count Prior year AOI Full-Time Student Counts are shown on the APOR 55-1, p. 2 FY 2021-22 ADM FY 2020-21 ADM 0.000 10.128 10.128 Weighted Student Support Level Weight Weighted Student Counts Student Count Count FY 2021-22 ADM: District PSD 0.000 x 1.450 0.000 District K-8 0.000 x 1.158 0.000 = District 9-12 10.128 x 1.268 12.842 = SubTotal 10.128 12.842

							Weighted
	Add-Ons	(FY 2021-22 ADM)	Student Count		Support Level Weight		Add-on Count
		K-3 Reading	0.000	х	0.040	=	0.000
		K-3	0.000	x	0.060	=	0.000
		ELL	0.000	x	0.115	=	0.000
		HI	0.000	x	4.771	=	0.000
		MD-R, A-R, SID-R	0.000	x	6.024	=	0.000
		MD-SC, A-SC, SID-SC	0.000	x	5.833	=	0.000
		MD-SSI	0.000	x	7.947	=	0.000
		OI-R	0.000	x	3.158	=	0.000
		OI-SC	0.000	x	6.773	=	0.000
		P-SD	0.000	х	3.595	=	0.000
		DD*, ED, MIID, SLD, SLI*, OHI	0.000	x	0.003	=	0.000
		ED-P	0.000	x	4.822	=	0.000
		MOID	0.000	x	4.421	=	0.000
		VI	0.000	х	4.806	=	0.000
Total	Weighted Stu	ident Count Add-Ons					0.000
*Schoo	ol aged studen	ts only					

*School aged students only

District Name Nogales Unified School District **CTD** Number 120201000 County Santa Cruz Adopted Version **Basic Calculations For Equalization Assistance FY 2021-22 District Page:** 3 of 6 **AOI Part Time Student Counts** Student Count PSD K-8 9-12 Total Student Count Prior year AOI Part-Time Student Counts are shown on the APOR 55-1, p. 2 FY 2021-22 ADM FY 2020-21 ADM 0.000 0.037 0.037 Weighted Student Support Level Weight Weighted Student Counts Student Count Count FY 2021-22 ADM: District PSD 0.000 x 1.450 0.000 District K-8 0.000 x 1.158 0.000 = District 9-12 0.037 x 1.268 0.047 = SubTotal 0.037 0.047

						Weighted
Add	Ons (FY 2021-22 ADM)	Student Count		Support Level Weight		Add-on Count
	K-3 Reading	0.000	x	0.040	=	0.000
	K-3	0.000	x	0.060	=	0.000
	ELL	0.650	x	0.115	=	0.075
	HI	0.000	x	4.771	=	0.000
	MD-R, A-R, SID-R	0.000	x	6.024	=	0.000
	MD-SC, A-SC, SID-SC	0.000	x	5.833	=	0.000
	MD-SSI	0.000	x	7.947	=	0.000
	OI-R	0.000	x	3.158	=	0.000
	OI-SC	0.000	x	6.773	=	0.000
	P-SD	0.000	x	3.595	=	0.000
	DD*, ED, MIID, SLD, SLI*, OHI	1.209	x	0.003	=	0.004
	ED-P	0.000	x	4.822	=	0.000
	MOID	0.000	x	4.421	=	0.000
	VI	0.000	x	4.806	=	0.000
Total Weigh	ted Student Count Add-Ons					0.079
*School aged	students only					

*School aged students only

 CTD Number
 120201000

 Version
 Adopted

Basic Calculations For Equalization Assistance FY 2021-22

								District Page:	4 of
Base Support Level					Base Support Level		Non-AOI	AOI FT	AOI PT
	Non-AOI	AOI FT	AOI PT		Weighted Student		5,883.727	12.842	0.04
Extended BSL Amount	\$28,900,337.18	\$54,235.02	\$476.12		Weighted Add-On	+	617.261	0.000	0.079
Teacher Experience Index	1.0299	1.0299	1.0299		Total Weighted	=	6,500.988	12.842	0.12
	\$29,764,457.26	\$55,856.65	\$490.36		AOI Funding	x		0.95	0.8
					Base Level Amount	x	\$4,445.53	\$4,445.53	\$4,445.5
Extended BSL Amount Total		\$	29,820,804.27		Extended Amount	=	\$28,900,337.18	\$54,235.02	\$476.12
Base Support Level Adjustments Total		\$	42,850.00						
Base Support Level/Base Revenue Cont	rol Limit	\$	29,863,654.27		Base Support Level Adjustments				
Calculation For TSL					Audit Service Expense			\$	42,850.00
Approved Daily Route Miles					Increase for Tuition Loss Adjustment			\$	0.00
Total Approved Daily Route Miles				1,487	Increase for Student Revenue Loss Pha	ase-Down		\$	0.00
Eligible Students Transported				1,655	Adjustment for Remote Instructional 1	Time calculated b	by ADE	\$	0.0
Unadjusted Route Miles Per Eligibl	le Student			0.898					
State Support Level Per Route Mile				2.27					
Daily Route Miles x 180 Days				267,660.00	Base Support Level Adjustments Tota	l		\$	42,850.00
To and From School Support Level			\$	607,588.20	Calculation for DSL				
					2021-22 Base Support Level (BSL)/Bl	RCL		\$	29,863,654.27
Activity Trip Level Factor				0.15	2021-22 Consolidation			\$	0.0
Activity Trip Support Level			\$	91,138.23	Tuition Out For High School Students	(Type 03)		\$	0.0
					2021-22 Transportation Support Level	(TSL)		\$	698,726.43
Handicapped Extended School Year Miles	age			0.000	2021-22 District Support Level (DSI	2)		\$	30,562,380.70
Handicapped Extended School Year Supp	oort Level		\$	0.00					
					Calculation For RCL				
Annual Expenditures For:	Bus Passes	Bus Tokens			2021-22 Base Support Level (BSL)/Bl	RCL		\$	29,863,654.27
Districts	\$0.00	\$0.00	\$	0.00	2021-22 Consolidation			\$	0.00
2021-22 Transportation Support Level ((TSL)		\$	698,726.43	Tuition Out For High School Students	(Type 03)		\$	0.0
					2021-22 Trans. Revenue Control Limi	t (TRCL)		\$	1,026,356.40
Calculation For TRCL					2021-22 Revenue Control Limit (RC	L)		\$	30,890,010.73
2020-21 Transportation Revenue Control	Limit (TRCL)		\$	1,026,356.46	· ·	·			
-									
Change:	2021-22 TSL \$	698,726.43			2021-22 DSL			\$	30,562,380.70
	2020-21 TSL \$	693,577.92			2021-22 RCL			\$	30,890,010.7.
	Difference: \$	5,148.51		l					
Preliminary FY2021-22 TRCL			\$	1,031,504.97					
120% of FY2021-22 TSL	\$	838,471.72							
Adjusted FY2021-22 TRCL			\$	1,026,356.46					
2021-22 Transportation Revenue Contr	ol Limit		\$	1,026,356.46					

District Name Nogales Unified School District	County Sa	nta Cruz		CTD Number	120201000	
				Version	Adopted	
Basic C	alculations I	For Equalization As	sistance FY 2021-22		District Page:	5 of 6
District Additional Assistance (DAA) Calculations (DAA calculations use prior year student cou	int)	PSD	K-8	9-12	То	otal
FY 2021-22 District Student Count		18.395	3,406.455	1,802.401		
Type 03 District Tuition Out Trans. Count (Type 03 High School Only, Per Student Count Factor	at 50%)			0.000		
DAA Per Student Count	x	\$450.76 x	\$450.76	x \$492.94		
Preliminary DAA	=	\$8,291.73 =	\$1,535,493.66	= \$888,475.55	\$2,4	132,260.94
DAA Growth Factor						
FY 2021-22 Actual Student Count (FY 2021 ADM) 5,227.251						
FY 2020-21 Actual Student Count (FY 2020 ADM) 5,367.859						
FY 2021-22 DAA Growth Factor* = 0.9738	x	1.0000 * x	1.0000 *	x 1.0000 *		
*If less than or equal to 1.05, use 1. If greater than 1.05%, use 1 plus 50% of growth.						
District DAA		\$8,291.73	\$1,535,493.66	\$888,475.55	\$2,4	132,260.94
DAA For High School Textbooks						
FY 2021-22 Actual 9-12 Student Count				1,802.401		
Support Level Amount For Textbooks				x \$69.68		
DAA For Textbooks					\$1	25,591.30
					\$2,5	557,852.24
DAA Adjustment		\$0.00		\$0.00		\$0.00
Total FY 2021-22 DAA Base		\$1,543,785.39		\$1,014,066.85	\$2,5	557,852.24

District Name Nogales Unified School	District	County Santa Cruz			CTD Number Version	120201 Adop	
	Basic Calc	ulations For Equalization Ass	istance FY 2021-22		• cr sion	District Page:	6 of 6
Equalization Base for Lesser of DSL/RCL						District 1 age.	0 01 0
	Weighted Student Count	Percentage		Lesser of DSL or RCL			RCL/DSL Allocation
PSD-8	3,731.837	0.6329	-	\$30,562,380.70		_	\$19,342,930.75
9-12	2,164.779	0.3671		\$30,562,380.70			\$11,219,449.95
Tuition Out For High School Student (Type 03)							\$0.00
Total	5,896.616						\$30,562,380.70
		Q	ualifying Tax Rate				Qualifying Levy
Primary Assessed Valuation (AV)	\$136,196,475.00	K-8	\$1.7694				
Primary Assessed Valuation 2 (AV2)	\$0.00	9-12	\$1.7694				
SRP Assessed Valuation	\$0.00						
GPLET Assessed Valuation	\$0.00						
Equalization Assessed Valuation	\$136,196,475.00 (/100)	Х	\$1.7694	=			\$2,409,860.43
Calculation of Equalization Assistance	PSD-8		9-12				Total
RCL/DSL Allocation	\$19,342,930.75	-	\$11,219,449.95			—	\$30,562,380.70
DAA Allocation	\$1,543,785.39		\$1,014,066.85				\$2,557,852.24
District Type 03 Tuition Out Charge			\$0.00				\$0.00
FY 2021-22 Equalization Base	\$20,886,716.14	-	\$12,233,516.80			_	\$33,120,232.94
Qualifying Levy	\$2,409,860.43		\$2,409,860.43				\$4,819,720.86
Total Equalization Assistance	\$18,476,855.71		\$9,823,656.37				\$28,300,512.08

Page	Reference	Instructions	Revision Instructions
	General	These instructions are provided to help school districts prepare the expenditure budget. Within the forms, blue font and light blue highlights indicate that an instruction is linked to that specific line. An instructions button has also been provided that links to any general instructions or to the first instruction for a page. To return to the related form after reviewing the instructions, simply click on the form's tab at the bottom of the Excel screen or press the Alt and back arrow keys. Districts should complete the Data Entry page and Supplement, as applicable, <u>before</u> completing pages 1 through 8. To ensure that the district's data can be properly processed by ADE, formulas should not be changed without specific instructions from either the Arizona Auditor General's Office, Accountability Services Division, or ADE, School	
		Finance. Select the link below for more information.	
		Data Entry page instructions	
	General	Amounts in the prior year columns should be recorded from the budget columns of the latest revised Budget for FY 2021. Amounts should be rounded to the nearest dollar.	
		Districts should budget for FY 2022 retirement contributions at the rate of 12.22% and for long term disability at a rate of 0.19% for a total contribution rate of 12.41%. Districts should also budget for any applicable alternative contribution payments to state retirement at a rate of 10.22%.	
	General	A summary of significant changes to this document is included in column E. Filter the column to remove blank cells to see only the areas with significant changes.	
	Budget Revision	Instructions for budget revision requirements have been incorporated into this document for each applicable line item. All lines that include revision instructions have a "Yes" in the Revision Instructions column to the right. To see only the revision instructions apply the filter so that only rows marked "Yes" will show. Prior to May 15 of the budget year, districts <u>must</u> make all of the revisions described in these instructions that would result in a decrease in budget limits and districts <u>may</u> make any of the described revisions that result in an increase in budget limits. Total expenditures in the Maintenance and Operation (M&O), Unrestricted Capital Outlay (UCO), and Classroom Site Funds (CSF) must not exceed the adjusted General Budget Limit (GBL), Unrestricted Capital Budget Limit (UCBL), and Classroom Site Fund Budget Limit (CSFBL), respectively, as reported on pages 7, 8, and 3 of the latest revised budget. Therefore, if the net change to any of these budget limits is a <u>decrease</u> , the district <u>must</u> reduce budgeted expenditures in the related fund, to ensure that the budgeted amounts are within the prescribed limit. If the net change to any of these budget limits is an <u>increase</u> , the district <u>may</u> choose to revise budgeted expenditures in the related fund.	Yes
	Budget Revision Continued	All districts must revise the FY 2022 budget to include the 2021 (prior year) and 2022 (current year) 100th-Day ADM from the applicable year's ADMS46-1 report, "Recalculated ADM State Aid Report."	Yes

Page	Reference	Instructions	Revision Instructions
Cover	District Tax Rates	District tax rates for FY 2021 should be the actual tax rates set by the County Board of Supervisors in August 2020. Tax rates for FY 2022 should be the district's best estimate. Districts should include detailed secondary tax rates for M&O, Special Program, and Capital Overrides; Class A Bonds; Class B Bonds; Career Technical Education District (CTED); and Desegregation. Class A Bonds are general obligation bonds approved by voters on or before December 31, 1998. Class B Bonds are general obligation bonds approved by voters after December 31, 1998.	
Cover	Average Teacher Salaries	In accordance with A.R.S. §15-903(E), a district's budget must include the prominent display of the average salary of all teachers employed by the district for the budget and prior years, and the increase in the average salary of all teachers employed by the district for the budget year reported in dollars and percentage. Districts must also prominently post this information on their website home pages separate from their budgets. The law does not provide a definition of a teacher. Districts should be consistent in the type of salary information included in this table from year to year. An optional comment box is available to provide details on the average teacher salary calculation used by the district.	Yes
		Budget Revision Districts should revise the average teacher salary information any time a revised budget is submitted to ADE.	
District Contact Info		Fill in the contact information for all positions listed on this tab. If any of the positions don't exist at your district, please fill in the appropriate person to contact related to that topic.	
		Budget Revision Districts should revise contact information, if necessary, any time a revised budget is submitted to ADE.	Yes
1	Line 4	Function code 2300, object code 6820-Judgments Against the District should be used to budget for excessive property tax valuation judgments to be paid in FY 2022. This amount should also be included on page 7, line 8(h). Pre-approval by ADE is required. Contact ADE's School Finance payment team at the email address below.	
1	Line 9	SFPaymentTeam@azed.gov Budget Revision Districts participating in the National School Lunch Program that have not already budgeted for the state matching requirements, should include any amounts to be expended for their food service program in the M&O Fund on this line before May 15. ADE's Health & Nutrition Services will verify that amounts budgeted were spent when the annual financial reports are submitted. Any questions related to the state matching requirements should be directed to ADE's Health & Nutrition Services at (602) 542-8700.	Yes
1	Line 27	A district authorized by ADE to continue participation in Dropout Prevention Programs for FY 2022 pursuant to Laws 1992, Ch. 305, §32 and Laws 2000, Ch. 398, §2, must budget the additional amount on this line.	
1	Line 28	A district that has entered into an intergovernmental agreement to establish a jointly owned and operated career and technical education and vocational education center, in accordance with A.R.S. §15-789, should budget for the center's expenditures on this line. A.R.S. §15-910.01 This provision does not apply to CTEDs established pursuant to A.R.S. §15 . 392.	
		A.R.S. §15-910.01 requires the State Board of Education (SBE) approval prior to including an amount here. Currently, no districts have been authorized by the SBE.	

Page	Reference	Instructions	Revision Instructions
1	Line 29	Districts should budget for K-3 Reading Program expenditures on this line. The SBE must give approval to a district before any portion of the monies generated by the K-3 reading support level weight may be distributed to the district. A.R.S. §15-211 Contact ADE's Move on When Reading program area with questions concerning the K-3 Reading plan requirement and approval status at the link below.	
2	Spec. Ed. by Type	http://www.azed.gov/mowr/ All expenditures budgeted in the M&O Fund for special education programs should be included regardless of the revenue source (e.g., state equalization assistance and property taxes). Districts should retain supporting documentation for the allocation of expenditures budgeted for individual special education programs. Supporting documentation should include a list of the programs, the number of teachers and students by program, and all computation work sheets. However, districts should budget total expenditures in Program	
		200—Special Education for disability classifications defined in A.R.S. §15-761 on line 1, Total All Disability Classifications.	
2	Spec. Ed by Type - Lines 4 and 5	Program code 260—ELL Incremental Costs and program code 265—ELL Compensatory Instruction are required to track expenditures related to English Language Learners (ELL). See Supplement instructions for more information on ELL.	
2	FTE Certified Employees	Include all certified personnel filling certified positions at the district.	
2	Audit Services	Enter the budgeted expenditures for nonfederal program and compliance audits (required object code 6350) to be paid from the M&O Fund only, and the budgeted expenditures for federal single audits (optional object code 6330) from <u>all</u> funds.	
2	M&O for Food Service	Districts participating in the National School Lunch Program are required to budget a portion of their state revenues to support the operation of their food service program. Districts should budget in the M&O Fund any amounts that will be expended during the 2022 school year for the operation of the food service program. Any questions related to the state matching requirements should be directed to ADE's Health & Nutrition Services at (602) 542-8700.	
		Budget Revision Districts that have not already budgeted for the state matching requirements, should include any amounts to be expended for their food service program in the M&O Fund on this line before May 15. ADE's Health & Nutrition Services will verify that amounts budgeted were spent when the annual financial reports are submitted.	Yes
3	General	The Classroom Site Fund (CSF) is a budget-controlled fund that must be used to supplement, rather than supplant, existing monies. Expenditures made from the Classroom Site Fund (010) should be made in accordance with the requirements of A.R.S. §15-977. Districts may establish any CSF subfunds 011-019 to track monies for specific allowable purposes or separately account for carryover balances and other one-time CSF monies. One total budget for all Classroom Site monies must be reported here, in Fund 010.	
3	Line 9	The total amount budgeted on line 9 cannot exceed the CSFBL on line 16. The total amount budgeted in FY 2022 will affect the next year's CSFBL. Districts should budget up to the Classroom Site Fund Budget Limit (CSFBL) as calculated on lines 10 through 16. See A.R.S. §15-978 and the calculation below.	

Page	Reference	Instructions	Revision Instructions
3	Line 11	Budget Revision Line 11 should reflect total actual CSF expenditures as reported on the district's FY 2021 AFR.	Yes
3	Line 13	Budget Revision This line should agree to the total actual interest earned on CSF investments, as reported on the FY 2021 AFR for all 3 CSFs.	Yes
3	Line 14	In accordance with A.R.S. §15-977(G)(1), the per pupil amount is calculated based on estimated available resources in the Classroom Site Fund for the budget year and adjusted for prior year revenue carryforwards or shortfalls. However, actual payments to districts may differ from the estimated per pupil Classroom Site Fund allocation. The FY 2022 allocation for the district is \$733 multiplied by the district's weighted student count (based on fundable students attending within the school district). The FY 2022 CSF actual payments detail reports will be available on ADE's website at the link below beginning in August 2021.	
		http://apps.azed.gov/SchoolFinanceReports/Reports	
3	Line 15	Some districts have lost CSF budget capacity from budgeting less than the CSFBL in prior years. This line may be used to recapture that budget capacity. Districts that need assistance with the adjustment should contact ADE's budget team.	
4	Line 10	The amount budgeted in the UCO Fund cannot exceed the Unrestricted Capital Budget Limit (UCBL) on page 8, line 12. The amount budgeted in Fund 610 in FY 2022 will affect the next year's UCBL. See A.R.S. §15-947(D) and calculation on page 8.	
4	Footnote 5	Districts participating in the National School Lunch Program are required to budget a portion of their state revenues to support the operation of their food service program. Districts should budget in the UCO Fund any amounts that will be expended during the FY 2022 school year for the food service program. Any questions related to the state matching requirements should be directed to ADE's Health & Nutrition Services at (602) 542-8700. Budget Revision Districts that have not already budgeted for the state matching requirements, should include any amounts to be expended for their food service program in the UCO Fund on this line before May 15. ADE's Health & Nutrition Services will verify that amounts budgeted were spent when the annual financial reports are submitted.	Yes
5	Other Funds— Required Capital Expenditure Detail for Funds 610, 630, 695, & 620	In accordance with A.R.S. §15-904(B), detailed budgeted and actual expenditures for only the items listed in lines 2-11 must be reported from the UCO (610), Bond Building (630), New School Facilities (695), and Adjacent Ways (620) Funds. The amounts reported on lines 2-11 may not include all expenditures of these funds as shown on line 1. Total budgeted expenditures for each fund should be included on line 1 of the table. In addition, these detailed expenditures reported on lines 2-11 must be separately reported as new construction or renovation on lines 13-15. If the designation of new construction or renovation does not apply to a particular expenditure reported on lines 2-11, the amount should be reported as "Other." Therefore, total budgeted expenditures for the detailed object codes listed for each fund as reported on line 12 must agree to the total amounts reported on line 16, by fund. Amounts on lines 12 and 16 may be less than the amounts on line 1 for each fund.	

Page	Reference	Instructions	Revision Instructions
5	Adjacent Ways Fund	In accordance with A.R.S. §15-995, each adjacent ways project proposal must be filed with the School Facilities Board and include the project cost estimate. If the entire project cost for the adjacent ways project is greater than \$50,000, the expenditure cannot be made unless the School Facilities Board validates both of the following: -The project that is proposed to be funded by the assessment is in compliance with state laws relating to adjacent ways projects. -The proposal selected by the district does not contain any additional work that is not listed in the adjacent ways proposal submitted by the district.	
6	Federal Projects, Line 16	Districts that receive Impact Aid monies should deposit them in Fund 378—Impact Aid. Monies in the fund are federal monies not subject to legislative appropriation. All districts that receive Impact Aid revenue should complete the Districts Receiving Federal Impact Aid Revenues portion of the Other Information section on the Data Entry tab to calculate the amount available to be spent in the Impact Aid Fund.	
6	Federal Projects, Line 17	Include amounts for Funds 300-399 Other Federal Projects (besides Funds 374—E-Rate and Fund 378—Impact Aid, as they are separately reported on lines 15 and 16, respectively). Districts should also include amounts budgeted for any monies received from the Coronavirus Aid, Relief, and Economic Security (CARES) Act; Coronavirus Response and Relief Supplemental Appropriations (CRRSA) Act; and the American Rescue Plan Act, including, but not limited to, the following assigned fund numbers: 326 - ESSER 327 - GEER 336 - ESSER II 337 - GEER II 338 - Enrollment Stability Grant Program 346 - ESSER III	
6	State Projects, Line 26	In accordance with A.R.S. §15-249.06, monies received from the college credit by examination incentive program should be deposited in Fund 456—College Credit Exam Incentives. At least 50% of the incentive bonus monies received from this program must be distributed to the associated classroom teacher for each student who passes a qualifying exam and to other teachers of relevant subjects who instructed that student, including but not limited to teachers in the same department or subject matter that contributed to the school principal. The remainder of any bonus monies received from this program must be allocated by the school principal on behalf of the students who receive a passing score and may be used for teacher professional development or student instructional support, reimbursement of exam fees, or instructional materials.	
6	State Projects, Line 27	In accordance A.R.S. §15-249.08, monies received from the Results-based Funding Fund should be deposited in Fund 457—Results-based Funding. Monies received must not supplant monies budgeted or received from any other source that are generally provided to that school. The majority of the monies received must be used at the school that earned the results for teacher salaries, to hire teachers, for school leader salaries, for classroom supplies, and for other strategies to sustain outcomes for students at that school. A portion of the monies received may be used for expanding and replicating that school site as a quality school model.	
6	Other Funds, Lines 2 and 3	Funds 071 and 072 should be budgeted in detail on the Supplement. Fund totals will pull to these lines. See the instructions for the Supplement for additional information.	

Page	Reference	Instructions	Revision Instructions
6	Other Funds, Line 4	In accordance with A.R.S. §15-1102, the proceeds from the sale or lease of school district property should be deposited in the School Plant Fund (500). Expenditures made from the School Plant Fund (500) should be made in accordance with the requirements of A.R.S. §15-1102. Districts may establish sub funds for School Plant in funds 501-504 to account for monies received that are restricted to different purposes by statute, but one total budget for all related monies must be reported here in Fund 500.	
6	Other Funds Line 24	 In accordance with A.R.S. §15-249.15, monies received to provide incentive awards for high school graduates who obtain a certification, credential, or license that is accepted by a vocation or industry through a career technical education course or program should be deposited in Fund 597—Arizona Industry Credentials Incentive Fund. Expenditures from Fund 597 should be made for only the following purposes: 1. For instructional costs and professional development for a career technical education program teacher to become a certifying professional for an approved certificate, credential, or license. 2. To offset the students' cost of certification, credentialing, or licensure. 3. For developmental costs related to creating, expanding or improving an approved site of a certificate, credential, or license career technical program or course. 4. For instructional hardware, software, or supplies required for the certification, credentialing, or licensure. 5. For career exploration in any school grade and awareness activities for parents, students, and the community for the approved sectors. 	
6	Other Funds Line 33	Include expenditures for Fund 850—Student Activities on this line, as it is no longer a fiduciary fund.	
6	Other Funds, Line 34	Budgeted expenditures related to monies remaining in Fund 080—Student Success Fund should be reported on line 32—Other, along with any other funds not included elsewhere in the budget.	
6	Internal Service Funds, Line 2	Include all expenditures for Intergovernmental Agreements (IGAs) in this line. If the district uses funds other than 955 to separately account for multiple IGAs, all IGA fund expenditures should be totaled and reported on this line.	
7	General	 For budget adoption, districts may apportion amounts on this page between the M&O and UCO Funds. After original adoption, and prior to May 15 of the budget year, amounts may be reapportioned based on the budgetary needs of the district, unless otherwise indicated on Budget, page 7, or in the following instructions. Record in column A on this page all amounts budgeted for use in the M&O Fund (to be included in the GBL). Record in column B all amounts budgeted for use in the UCO Fund (to be carried over to the calculations on Budget, page 8). Budget Revision When actual amounts are required, use the actual amount to date plus the estimated amount for the remainder of the fiscal year. After the May 15 budget revision, amounts cannot be reallocated between M&O and UCO. 	Yes

Page	Reference	Instructions	Revision Instructions
7	Line 1	After completing the Data Entry tab, the amount of the district RCL from the APOR55 tab, page 4 will pull to line 1. Budget Revision	Yes
		For budget revision, the Data Entry tab should be revised and the recalculated RCL will pull to line 1. See budget revision instructions for the Data Entry tab.	
7	Lines 2(a)-(c)	Budget Revision Compare the amount for District Additional Assistance (DAA) on lines 2(c) to the applicable amount calculated by ADE on page 1 of the most recent FY 2022 BUDG25 Report. The amounts on lines (a) and (b) can be reconciled to page 5 of the district's most recent FY 2022 APOR 55-1 report from ADE.	Yes
7	Line 2(b)	After completing the Data Entry tab, the DAA adjustment amount from APOR55 tab, page 5 will pull to this line, if any.	
7	Line 3	Do not include any overrides authorized to use excess Impact Aid cash on these lines. Districts should use prior year ADM to calculate the RCL for overrides (A.R.S. §15-943). Districts may recalculate their RCL based on prior year ADM in a separate copy of this budget file. Do not submit this separate copy of the file to ADE. Alternatively, districts can get weighted student counts from page 4 of ADE's FY 2021 "APOR Equalization Report", APOR 55-1. ADE has also posted a link to an override calculation worksheet that may be used as a guide in estimating the override amount. The override calculation worksheet and instructions can be found at the link below.	
		In accordance with A.R.S. §15-951(B), the RCL used to determine the maximum M&O and Special Program overrides for Type 03 districts does not include the tuition paid by the district for high school students attending another district.	
		https://www.azed.gov/sites/default/files/2021/04/budgetoverrideestimator.xls	
7	Line 3(a)	See Line 3 Instructions above. If the voters in the override election authorize the district to exceed the RCL, and the increase is to be fully funded by revenues other than property taxes [A.R.S. §15-481(F)], only revenues derived from the FY 2021 ending cash balance in the M&O Fund [after the primary tax rate is reduced to zero as required by A.R.S. §15-481(T)] may be used. A.R.S. §15-481(P) Note: Districts will not be able to fund an override with Impact Aid monies in FY 2022, as Impact Aid monies are accounted for in the Impact Aid Fund.	
7	Line 3(a) Continued	The maximum amount a district may request for an M&O budget override is 15% of the district's RCL. If the district also requests a Special Program override pursuant to A.R.S. §15-482, the maximum amount a district may request for an M&O override is 10% of the RCL. A.R.S. §15-481(G)	

Page	Reference	Instructions	Revision Instructions
7	Line 3(b)	See Line 3 Instructions above. If the voters in the override election authorize the district to exceed the Capital Outlay Revenue Limit or District Additional Assistance and the increase is to be fully funded by revenues other than property taxes [A.R.S. §15-481(M)], only revenues derived from the FY 2021 ending cash balance in the M&O and UCO Funds [after the primary tax rate is reduced to zero as required by A.R.S. §15-481(T)] may be used. A.R.S. §15-481(S) Note: Districts will not be able to fund an override with Impact Aid monies in FY 2022, as Impact Aid monies are accounted for in the Impact Aid Fund.	
		The maximum amount a district may request for a capital budget override is 10% of the RCL. A.R.S. §15-481(AA)	
7	Line 3(c)	See Line 3 Instructions above. A.R.S. §15-482 allows a district to request a budget override for programs designed for preschool students with disabilities and students enrolled in kindergarten through grade 12. The amount for the Special Program override may not exceed 5% of the RCL. If the voters in the override election authorize the district to exceed the RCL, and the increase is to be fully funded by revenues other than property taxes [A.R.S. §15-481(J)], the increase may only be budgeted and expended if sufficient monies are available in the M&O Fund. A.R.S. §15-481(Q) Note: Districts will not be able to fund an override with Impact Aid monies in FY 2022, as Impact Aid monies are accounted for in the Impact Aid Fund.	
7	Lines 3(a)-(c)	Budget Revision If the RCL originally used to calculate an override was reduced after budget adoption, the district must recalculate the maximum M&O, UCO, and Special Program override amounts in accordance with the instructions above. Arizona Attorney General Opinion 190-020 prohibits districts from recalculating overrides based on an increase in the RCL after secondary taxes have been levied for the applicable year. The amounts reported on lines 3(a) through (c) may not exceed the lesser of the original or recalculated maximum override amounts.	
7	Line 4	Districts with a student count of 125 or less in grades K-8, or 100 or less in grades 9-12 must include an amount on this line if they choose to make a small school adjustment to ensure that page 1, line 30 does not exceed the GBL for M&O. If the district previously qualified for a small school adjustment but has exceeded these student counts, see the instructions for Data Entry tab, Other Information section, lines 17 and 18. For the purposes of Small School Adjustment, districts should use prior year student count (2021 ADM). Districts should not include amounts on these lines for expenditures that are to be made from the Impact Aid Fund. Budget Revision If the district received approval from the county board of supervisors to revise its budget to include the cost of additional pupils that were not anticipated at budget adoption in accordance with A.R.S. §15-949(A)(2), include the revised amount on this line and notify ADE of any approved increase via email at SFBudgetTeam@azed.gov.	Yes

Page	Reference	Instructions	Revision Instructions
7	Line 5	 Districts charging tuition for full-day kindergarten and summer school should <u>not</u> include an increase to the GBL. These tuition revenues should be recorded in the Community School Fund (520). Budget Revision Districts should compare actual tuition revenues received or expected to be received by June 30 to the amounts reported on lines 5(a) through (d) to determine whether the amounts must be decreased or may be increased. The debt service portion of tuition revenues should not be included on lines 5(a) through (d); as those revenues should be reported in the Debt Service Fund (700).	Yes
7	Line 5(d)	More information and instructions for calculating this amount can be found at the link below:	
		http://www.azed.gov/finance/certificates-of-educational-convenience/	
7	Line 6	Include assistance received from the State for students whose parents are employed by certain State institutions as described in A.R.S. §15-976. Also, include amounts paid to the school district through the special education voucher payment system such as payments for teaching students at the district instead of sending the student to the Arizona State Schools for the Deaf and the Blind. Budget Revision Districts should use the work sheets provided by ADE to calculate the revised assistance to schools using the ADM reported on the FY 2022 ADM15. The work sheets are available on ADE's website at the link below.	Yes
		http://www.azed.gov/finance/certificates-of-educational-convenience/	
7	Line 7	 Districts should <u>not</u> include amounts on this line for expenditures that are to be made from the Impact Aid Fund. Budget Revision If the June 30, 2021, actual cash balance for the M&O Fund was incorrectly estimated, an accommodation school district must complete and submit a revised budget file, even if the amount recorded on line 7 of the adopted budget is not revised. If the June 30, 2021 actual cash balance for the M&O Fund was accurate, accommodation schools may revise this file for other changes. The Actual Budget Balance Carryforward displayed on Calculations tab, Calculation of M&O Budget Balance Carryforward section, line 14.b should agree to the "Allowed Budget Balance Carry Forward" as reported on page 2 of the most recent FY 2021 BUDG75 Report. Record the district's actual cash balance for the M&O Fund at June 30, 2021, on Data Entry tab, Accommodation District Information section, line 2. Finally, districts should recalculate lines 3 and 4 based on the revised RCL on APOR55 tab, page 4.	Yes
7	Line 8(a)	Districts should compare the recalculated amount on line 15(e) of the Calculations tab to line 7 to determine whether the amount must be decreased or may be increased. The total amount budgeted for desegregation expenditures in the M&O, UCO, and Impact Aid Funds cannot exceed the amount budgeted in FY 2009. Districts should <u>not</u> include amounts on these lines for desegregation expenditures that are to be made from the Impact Aid Fund.	

Page	Reference	Instructions	Revision Instructions
7	Line 8(b)	 Districts should not include amounts on this line for expenditures that are to be made from the Impact Aid Fund. Budget Revision A common school district not within a high school district (Type 03) should report any adjustment for the excess debt service portion of actual tuition, as described in A.R.S. §§15-910(M) and 15-951(A) and (F), on this line. (See Budget Revision instructions for Data Entry tab, Type 03 District Information section, line 2.) 	Yes
7	Line 8(c)	 Districts are required to use actual expenditures in calculating the budget balance carryforward. Districts that have overexpended in the FY 2021 M&O Fund as authorized by the county board of supervisors, in accordance with A.R.S. §15-907, cannot record a budget balance carryforward. Districts should complete Data Entry page, Other Information section, lines 8 through 11. Districts may transfer an amount to the School Opening Fund, not to exceed the lesser of the FY 2021 M&O Fund ending cash balance or the actual budget balance carryforward. The amount transferred will reduce the amount of the budget balance carryforward; therefore, the amount carried forward may not exceed the amount on Calculation page, Calculation of M&O Fund Budget Balance Carryforward section, line 13. Budget Revision Districts should compare the amount on line 8(c) to the allowable amount on the FY 2021 BUDG75 Report to determine if revisions are necessary. The amounts on this line cannot exceed the amount reported on page 2 of the BUDG75 Report. 	Yes
7	Line 8(d)	A district authorized by ADE to continue participation in the Dropout Prevention Programs, in accordance with Laws 1992, Ch. 305, §32 and Laws 2000, Ch. 398, §2, for FY 2022 may record on this line an amount not to exceed the amount budgeted for the Dropout Prevention Programs in FY 1991. Districts should not include amounts on this line for expenditures that are to be made from the Impact Aid Fund.	
7	Line 8(e)	A district may budget an amount less than or equal to interest expense for registering warrants or for net interest expense (interest expense minus interest income) on tax anticipation notes outside the FY 2022 RCL, if both of the following conditions apply : The County Treasurer pooled all school district monies for investment during FY 2020 as provided in A.R.S. §15-996. For those districts that received state aid in FY 2020, the districts applied for state aid apportionment before the date set as provided in A.R.S. §15-973.	
7	Line 8(f)	For the first 3 years that a joint career and technical education and vocational education center is operating and serving students, all or a portion of the center's expenditures may be budgeted outside the RCL. A.R.S. §15-910.01 requires the State Board of Education (SBE) approval prior to including an amount here. The district <u>must</u> notify the SBE before adopting a Budget for the first year of operation, and notify ADE School Finance if this line will be used in calculating the GBL. Currently, no districts have been authorized by the SBE. This provision does not apply to career technical education districts established pursuant to A.R.S. §15-392.	

Page	Reference	Instructions	Revision Instructions
7	Line 8(g)	Do <u>not</u> include amounts budgeted for the Performance Pay component of the CSF here. Budget Revision Districts should compare the amount on this line to the applicable amounts on the FY 2021 BUDG75 Report to determine if revisions are necessary. The amounts on this line cannot exceed the amounts reported on page 2 of the BUDG75 Report.	Yes
7	Line 8(h)	Record the amount of any judgments expected to be paid or received in FY 2022 for an excessive or insufficient property tax valuation judgment per A.R.S. §§15-915, as amended by Laws 2021, Chapter 156, and 42-16214. This amount should also be included on page 1, line 4. Pre-approval by ADE is required. Contact ADE's School Finance payment team by email at SFPaymentTeam@azed.gov.	
7	Line 8(i)	Record the amount of reimbursements for unorganized territory mileage received from performance of a transportation services contract.Budget RevisionDistricts should compare actual reimbursements for transportation services received or expected to be received by June 30 to the amount reported on this line. The amount on this line cannot exceed the actual amount received for providing these transportation services.	Yes
7	Line 9	Record adjustments to the General Budget Limit on these lines. If more than 1 year or type of adjustment is recorded on any one line, indicate each year and the associated amount for each type of adjustment in the line description, but record only one combined amount for all years and types on each line. Record negative amounts in parentheses. Districts that need assistance with the adjustments should contact ADE's budget team.Budget Revision Districts should compare the budgeted adjustment amounts to the applicable ADE calculated values on page 1 of the most recent FY 2022 BUDG25, to determine if the 	Yes
7	Line 10	For FY 2022, 2016 Prop 123 and Laws 2015, 1st Special Session, Ch. 1, §6 provide total additional funding of \$75,000,000 to districts and charter schools on a pro rata basis. Districts should increase their budget limits by estimating their portion of the increase by multiplying the district's percentage of statewide weighted student count, as reported on page 1 of its most recent Classroom Site Fund Detail Report, by \$75,000,000. However, actual amounts will vary and ADE will notify districts of the final amounts. District CSF Detail Reports can be accessed at the link below. Budget Revision Districts should compare actual additional funding received or expected to be received for the fiscal year to the amount reported on this line. The amount on this line cannot exceed the actual amount received for additional funding.	Yes
		http://apps.azed.gov/SchoolFinanceReports/Reports	Yes
8	Line A.2	Budget Revision Line A.2, if required, should agree to the most recent FY 2021 BUDG75 Report, page 2, "Add to FY22 Expenditure Budget for (UNR), page 8, line A2" This line will also include any positive or negative A.R.S. §15-915 adjustments as approved by ADE. Contact ADE's School Finance budget team with questions concerning the reconciliation of any differences at SFBudgetTeam@azed.gov.	Yes

Page	Reference	Instructions	Revision Instruction
8	Lines A.3	Budget Revision Line A.3 should agree to the most recent FY 2021 BUDG75 Report, page 2 "Unrestricted Capital Available for FY21." Contact ADE's School Finance budget team with questions concerning the reconciliation of any differences at SFBudgetTeam@azed.gov.	Yes
8	Line A.6	Budget Revision This line should reflect total actual UCO Fund 610 expenditures as reported on the district's FY 2021 AFR, less expenditures approved under A.R.S. §15-907 that are in excess of the most recently revised adopted FY 2021 UCO budget (budget page 4, line 10).	Yes
8	Line A.8	Budget Revision Line A.8 should agree to the actual amount of interest earned on investments as reported on the district's FY 2021 AFR for the UCO Fund.	Yes
8	Line A.9	The district should forward a copy of the award letter from the SFB stating the specific amount being deposited in Fund 610, to ADE's School Finance budget team at SFBudgetTeam@azed.gov. Budget Revision Enter the amount of money, if any, received or expected to be received, by fiscal year end.	Yes
8	Line A.10	Record adjustments to the UCBL on these lines. If more than 1 year or type of adjustment is recorded for any one line, indicate each year and the associated amount for each type of adjustment in the line description, but record only one combined amount for all years and types on each line. Record negative amounts in parentheses. Districts should contact ADE's School Finance budget team at SFBudgetTeam@azed.gov before budgeting an amount on this line.	
8	Line A.10 continued	Budget Revision Districts should compare budgeted adjustment amounts to the applicable ADE calculated values on page 2 of the most recent FY 2022 BUDG25, to determine if the amounts should be revised.	Yes
Suppl	ELL General	A.R.S. §15-756.02 requires each school district to implement on a school-by-school basis 1 or more Structured English Immersion (SEI) and Alternative English Instruction (AEI) models adopted or approved by the State Board of Education pursuant to §A.R.S. 15-756.01. A.R.S. §15-756.01 defines incremental costs as the costs that are associated with an SEI program pursuant to A.R.S. §15-752 or an AEI program pursuant to A.R.S. §15-753 that are in addition to the normal costs of conducting programs for English proficient students. Further, incremental costs do not include costs that replace the same types of service provided to English proficient students or compensatory instruction.	
		classroom instruction that may include individual or small group instruction, extended day classes, summer school, or intersession school. Compensatory instruction programs must be limited to improving the English proficiency of current ELL students and students who were ELL students and who have been reclassified as English proficient within the previous 2 years.	

Page	Reference	Instructions	Revision Instructions
Suppl	ELL General Continued	ELL Fund 071 is used to account for monies received from ADE to provide for the incremental cost of instruction to ELLs and must be used to supplement existing programs. In accordance with A.R.S. §15-756.03 and .04 ELL monies must not be used to supplant federal, state, or local monies, including desegregation monies, previously used for ELLs, or used to pay for the normal costs of conducting programs for English proficient students. Districts are required to submit a separate ELL Budget Request Form to ADE to request these monies for FY 2022.	
Suppl	ELL General Continued	In accordance with A.R.S. §15-756.11, the Compensatory Instruction Fund 072 is used to account for monies received from ADE for compensatory instruction programs in addition to normal classroom instruction as described above. Monies must be used to supplement existing programs and not supplant federal, state, or local monies, including desegregation monies levied pursuant to A.R.S. §15-910, used for ELLs or ELL compensatory instruction that were budgeted as of February 23, 2006. For FY 2022, there were no new monies available for compensatory instruction programs. ADE will allow districts to use the remaining monies but will deduct those amounts from future funding requests for compensatory instruction programs.	
Suppl	ELL General Continued	In all funds where ELL costs are incurred, districts should use program code 260—ELL Incremental Costs to record incremental costs necessary to implement an approved ELL model, program code 265—ELL Compensatory Instruction to record the costs of providing compensatory instruction to ELL students and students reclassified as English proficient in the last 2 years, and program code 435—Pupil Transportation—ELL Compensatory Instruction for transportation costs approved as part of compensatory instruction. However, when desegregation monies in the M&O Fund are used to pay for incremental or compensatory instruction costs, districts should use program codes 514—ELL Incremental Costs and 515—ELL Compensatory Instruction.	
Suppl	ELL General Continued	Districts may have ELL costs, in funds other than ELL Fund 071 and Compensatory Instruction Fund 072, that are beyond the incremental costs necessary to implement an approved ELL model and that are not considered compensatory instruction by statute. Districts should code these costs to program code 100—Regular Education. Districts may choose to separately track these costs in their accounting records using a more detailed program code under 100, such as program code 160.	
Summary	Page 1	Districts should report total PSD-12 average daily membership for fiscal years 2020 and 2021 from the ADMS45-2 Report, available on ADE's website. Districts should estimate 2022 current fiscal year ADM.	
Truth in Taxation Work Sheet	General	In accordance with A.R.S. §15-905.01, a district must hold a truth in taxation hearing on or before the adoption of the expenditure budget if the district budgets an amount that is higher than the truth in taxation base limit, levies any amount for adjacent ways pursuant to A.R.S. §15-995, or levies any amount for liabilities in excess of the budget pursuant to A.R.S. §15-907.	

Page	Reference	Instructions	Revision Instructions
Truth in Taxation Work Sheet	General Continued	All districts must complete the Truth in Taxation Work Sheet to calculate the district's truth in taxation base limit, to determine if a hearing is required, and to report the portion of the FY 2022 primary property tax rate related to each of the truth in taxation expenditure categories. Information from this Work Sheet is provided to the Department of Revenue, Property Tax Oversight Commission. If an amount on line 11, 12, or 13 is greater than zero, the district must publish a truth in taxation hearing notice and hold a hearing. The amounts calculated on lines A, B.2, and C.2 of the Work Sheet should be used, where indicated, on the sample truth in taxation hearing notice. Districts must submit the completed Work Sheet to ADE as part of the budget package and must notify ADE of any subsequent changes to the truth in taxation base limit. If a truth in taxation hearing. See Submission and Publication Instructions issued with the 2022 expenditure budget forms and A.R.S. §15-905.01 for further requirements.	
Truth in Taxation Work Sheet	General Continued	The truth in taxation work sheet and notice do not need to be completed for budget revisions. The impact of any revisions should be included in the following year's truth in taxation calculation.	
Truth in Taxation Work Sheet	Line 1	The prior year TNT Base Limit reported on line 1 is the total of the Adjusted FY 2021 TNT Base Limit and the 2021 Excess over TNT Limit. This calculation assumes that the district properly noticed any required TNT Hearing in 2021. If the district reported an amount on the Excess over Truth in Taxation Limit line in 2021 but did not provide the required notification of a TNT hearing, the 2021 Excess over TNT Limit amount should not be added here.	
Truth in Taxation Work Sheet	Line 2	Use this line to reduce the TNT Base limit (line 1) for programs that the district is no longer eligible to budget for. Districts that are no longer eligible to budget for any of the programs on lines 4 through 7, or if the expenditures for those programs will be made only in the Impact Aid Fund, should have a TNT base limit of zero after deducting amounts for discontinued programs on this line.	
Truth in Taxation Work Sheet	Line 8.a	Use actual expenditures to date plus estimated amounts for the remainder of FY 2021.	

Page	Reference	Instructions	Revision Instructions
Data Entry	General	Districts should enter their CTD number and select the budget version on the Cover page prior to completing the Data Entry page. Formulas included on the Calculations and APOR55 pages will pull the data from the Data Entry and the Cover pages to calculate the amounts required for pages 7 and 8.	
Data Entry	General	Districts should complete the applicable portions of the Data Entry tab before completing pages 1 through 8. To ensure that the district's data can be properly processed by ADE, formulas should not be changed without specific instructions from either the Arizona Auditor General's Accountability Services Division or ADE, School Finance.	
Data Entry	Unweighted Student Count Line 1	FY 2020 ADM is used to calculate the district's FY 2022 District Additional Assistance (DAA) growth factor, if any. Obtain the total ADM amount from the most recent ADE report "Basic Calculations for Equalization Assistance," APOR 55-1, available on ADE's website.	
Data Entry	Unweighted Student Count Line 2	 Prior Year ADM FY 2021 100th-day ADM is used for all districts in the calculation of District Additional Assistance (DAA). Obtain total 100th-day ADM for PSD, K-8, and 9-12, including AOI students, from ADE report "2020-2021 Recalculated ADM State Aid Report," ADMS46-1, available on ADE's website. For common school districts not within a high school district (Type 03), the 9-12 column for this line should include only those students in grades 9-12 actually taught by the Type 03 district, if any. Budget Revision Districts should update amounts on this line to reflect 2021 100th-day ADM as reported on ADE report "2020-2021 Recalculated ADM State Aid Report," ADMS46-1. 	Yes

Page	Reference	Instructions	Revision Instructions
Data Entry	Unweighted Student Count Lines 3, 4, and 5	 Current Year ADM Current year ADM amounts are used to calculate the group A weighted student count and the weighted student count for the BSL calculation on the APOR55 page. For budget adoption, districts should estimate the student counts for Non-AOI, AOI Full- Time and AOI Part-Time for FY 2022. There are no ADE reports available to refer to at the time of budget adoption for these counts. For common school districts not within a high school district (Type 03), the 9-12 column for this line should include only those students in grades 9-12 that will be taught by the Type 03 district, if any. Budget Revision Districts should update amounts on these lines to reflect 2022 100th-day ADM as reported on ADE report "2021-2022 Recalculated ADM State Aid Report," ADMS46-1, available on ADE's website. 	Yes
Data Entry	Student Count by Category Lines 7 through 20	 For budget adoption, districts should estimate the FY 2022 student count for these lines. Budget Revision After the 100th-day in session, student counts to determine the Add-On weighted student counts should be obtained from the following ADE reports: K-3 Student Counts for both the K-3 & K-3 Reading support level weights "Summary Adjusted ADM Report," ADM20 ELL "English Language Learner Average Daily Membership," ELL20 Children with Disabilities "Special Education Program Summary ADM Report," SPED20 	Yes

Page	Reference	Instructions	Revision Instructions
Data Entry	Student Count by Category Line 7	In accordance with A.R.S. §15-943, use these lines for the K-3 Reading support level weight. A.R.S. §15-211 requires districts to submit a plan for improving the reading proficiency of its pupils in Kindergarten programs and grades 1-3 to ADE by October 1 each year. This plan is required to include a budget for the use of the monies generated by the K-3 and K-3 Reading support level weights. Additionally, districts are required to use the monies generated by the K-3 Reading support level weight ONLY on instructional purposes intended to improve reading proficiency for pupils in Kindergarten programs and grades 1-3 with particular emphasis on pupils in Kindergarten programs and grades 1 and 2. K-3 Reading weight will only be included in the district's APOR55-1 and BUDG25 after the district's K-3 Reading Program Plan is approved by the State Board of Education. To facilitate budgeting for the monies generated by the K-3 and K-3 Reading support level weights, the portion of the district's base support level (BSL) that is generated by the K-3 and K-3 Reading support level weights is calculated and shown on line 1 in the Other Information section of the Calculations tab. Questions concerning the K-3 Reading plan requirement and approval status should be directed to ADE's Move on When Reading section at the link below:	
Dete E (Charlen (Charl	http://www.azed.gov/mowr/	
Data Entry	Student Count by Category Line 9	ELL (English Learners)	
Data Entry	Student Count by Category Line 10	HI (Hearing Impairment)	
Data Entry	Student Count by Category Line 11	MD - R (Multiple Disabilities - Resource), A - R (Autism - Resource), and SID - R (Severe Intellectual Disability - Resource)	
Data Entry	Student Count by Category Line 12	MD - SC (Multiple Disabilities - Self-contained), A - SC (Autism - Self-contained), and SID - SC (Severe Intellectual Disability - Self-contained)	
Data Entry	Student Count by Category Line 13	MD - SSI (Multiple Disabilities Severe Sensory Impairment)	
Data Entry	Student Count by Category Line 14	OI -R (Orthopedic Impairment - Resource)	
Data Entry	Student Count by Category Line 15	OI - SC (Orthopedic Impairment - Self Contained)	
Data Entry	Student Count by Category Line 16	P - SD (Preschool - Severe Delay)	
Data Entry	Student Count by Category Line 17	DD (Developmental Delay for children in kindergarten through age 10), ED (Emotional Disability), MIID (Mild Intellectual Disability), SLD (Specific Learning Disability), SLI (Speech/Language Impairment for K-12), and OHI (Other Health Impairments)	

Page	Reference	Instructions	Revision Instructions
Data Entry	Student Count by Category Line 18	ED - P (Emotional Delay - Private)	
Data Entry	Student Count by Category Line 19	MOID (Moderate Intellectual Disability)	
Data Entry	Student Count by Category Line 20	VI (Visual Impairment)	
Data Entry	Adjustments to BSL/BRCL Line 1	Districts with grades designated as small isolated districts by the State Board of Education in accordance with A.R.S. §15-901 should mark the appropriate check box(es) on this line to activate the increase for small isolated districts in the calculation of the Group A support level weight. Districts that have all grade levels designated as small isolated by the State Board of Education should mark both check boxes.	
Data Entry	Adjustments to BSL/BRCL Line 2	Districts approved by the State Board of Education to receive additional monies for teacher compensation in accordance with A.R.S. §15-952 should use the check box on this line to activate the increase for the calculation of the BSL/BRCL.	
Data Entry	Adjustments to BSL/BRCL Line 3	In accordance with A.R.S. §15-902.04, school districts electing to provide 200 days of instruction during FY 2022 must receive approval from ADE prior to June 1, 2021. These districts should use the check box on this line to activate the increase for the calculation of the BSL/BRCL and the TSL/TRCL. Please contact the district's ADE School Finance account analyst for specific instructions and the form to request approval. Please contact ADE's School Finance account analyst team by email for specific instructions at the link below.	
		SFAnalystTeam@azed.gov	
Data Entry	Adjustments to BSL/BRCL Line 4	As districts mark the proper check boxes on lines 1 through 3 above, the Adjusted FY 2022 Base Level Amount will automatically update to the proper amount to be used on page 4 of the APOR55 tab.	
Data Entry	Adjustments to BSL/BRCL Line 5	Use the FY 2021 "Teacher Experience Index (TEI)," SDER 96, available on ADE's website at the link below. Districts should print a copy or save an electronic copy for their records.	
		www.ade.az.gov/sder/publicreports.asp	
Data Entry	Adjustments to BSL/BRCL Line 6	 A.R.S. §15-914.F allows districts to increase the BSL if financial and compliance audit costs will be incurred for the budget year. Enter the non-federal FY 2020 audit expenditures from all funds on line 6. Amount entered should agree to the district's FY 2020 AFR. Do <u>not</u> include costs of consulting or other nonaudit services paid to audit firms (e.g., application fees paid for submission of district's reports to ASBO and GFOA for 	
		certification or for the preparation of the Meritorious Budget Award application to ASBO).	
Data Entry	Adjustments to BSL/BRCL Line 7	Enter the FY 2020 federal audit expenditures from all funds (should agree to FY 2020 AFR). Do not include costs of consulting or other nonaudit services paid to audit firms (e.g., application fees paid for submission of district's reports to ASBO and GFOA for	
		certification or for the preparation of the Meritorious Budget Award application to ASBO).	

Page	Reference	Instructions	Revision Instructions
Data Entry	Transportation Lines 1 & 2	Obtain the amounts from the ADE report "Transportation Route Report," TRAN 55-1, available on ADE's website.	
		A common school district not within a high school district must use the approved daily route miles and eligible students transported, excluding approved daily route miles and eligible students for high school students attending school in another district and being transported by another district.	
Data Entry	Transportation Lines 3 & 4	Used to increase the transportation support level for the annual expenditure for bus tokens and passes for students who qualify as eligible students as defined by A.R.S. §15-901. Enter the FY 2020 annual expenditures for bus tokens and passes from the ADE report "Transportation Route Report," TRAN 55-1, available on ADE's website.	
Data Entry	Transportation Line 5	The Extended School Year Route Miles for Pupils with Disabilities are obtained from the ADE report "Transportation Route Report," TRAN 55-1, available on ADE's website.	
Data Entry Data Entry	Other Information Line 1 Other Information Line 1a	Enter any amount approved by the State Board of Education for a Capital Transportation Adjustment. Districts are eligible to receive a Capital Transportation Adjustment for the purchase of transportation vehicles if the district: Has a student count of fewer than 600 in kindergarten and grades 1-12, Transports as eligible students at least one-third of the total student count of the district, and Has an approved daily route mileage per eligible student transported of more than 1.0, calculated in accordance with A.R.S. §15-945 on page 4 of the APOR55 tab. Any amount reported on this line will be pulled to the DAA Adjustment line on page 5 of the APOR55 tab. Amounts entered on lines 1(a) through 1(c) should agree to the DAA Adjustment amounts reported on the district's APOR 55-1, p. 5. If the district enters amounts for capital transportation adjustment on lines 1.a through 1.c these amounts are included in the DAA Adjustment line on the APOR55 tab, page 5. These amounts will cause a discrepancy between the DAA Adjustment shown on the APOR55 tab	
	Continued	and the amount reported on the District's actual APOR 55-1 report until the capital transportation amounts are manually loaded into the APOR system by ADE, which usually occurs in March.	Yes
Data Entry	Other Information Line 2	This line should be left blank for budget adoption. Budget Revision If a school district provides instructional time in a remote setting beyond the thresholds prescribed in A.R.S. §15-901.08(C)(3)(b)(i) in any school year, ADE will calculate the adjustment amount to include on this line for final budget revisions in accordance with A.R.S. §15-901.08(D), in any.	Yes
Data Entry	Other Information Line 3	Include the amount of any transitional costs that are directly associated with routine formalities that are necessary as a result of consolidation, such as changing of signs, letterhead, stationery and similar issues.	
Data Entry	Other Information Line 5	Unified districts (Type 02) with a 9-12 Primary Assessed Valuation that differs from its PSD-8 Primary Assessed Valuation should enter its 9-12 valuation on the AV2 line.	

Page	Reference	Instructions	Revision Instructions
Data Entry	Other Information Line 8	This line should be left blank for budget adoption. Once the BUDG75 Report is available, districts may recalculate carryforward amounts for reconciliation to ADE's BUDG75 Report by filling in amounts on these lines from that report and zero filling the unexpended budget lines 10(a) through 10(e) below.	Yes
Data Entry	Other Information Line 9	For budget adoption, M&O actual expenditures should be based upon the FY 2021 actual expenditures to date plus estimated expenditures for the remainder of the fiscal year including encumbrances.	
		Budget Revision	Yes
l I		Enter actual total M&O Fund expenditures, as reported on the district's FY 2021 AFR.	
Data Entry	Other Information Line 10.f	In accordance with A.R.S. §15-920, districts may budget any unexpended budget balance in the M&O section attributable to the Performance Pay component in its salary schedule from FY 2021 for use in that component in FY 2022. The Performance Pay budget amount is the portion of FY 2021 M&O expenditures budgeted for a performance pay component of the salary schedule shown on the FY 2021 Budget, page 2. Additionally, the amount calculated on this line, is specifically exempt from the RCL and should be entered on the Budget, page 7, line 8(g).	
Data Entry	Other Information Line 12	Districts receiving Impact Aid revenues only: Include the amount from the most recent FY 2021 designated "Voucher for Impact Aid Section 8003 Payments," "Total Payments Summary" line not including any section 8005(d)(2)-Late Applicant 10% Payment Reduction and any section 8007 construction amounts that would be included in Fund 699—Federal Impact Aid (Construction). Also, include any Section 8002 payments and any prior year Impact Aid payments expected to be received after the FY 2021 encumbrance period and recorded in FY 2022 revenues.	
Data Entry	Other Information Line 14	Districts receiving Impact Aid revenues only: Districts that do not levy taxes to cover the difference between the equalization assistance funding provided through the TSL and the locally funded TRCL, may transfer Impact Aid cash to the M&O Fund to provide funding for the TSL/TRCL difference. The TSL/TRCL difference is shown to the right and the amount entered on line 14 should not exceed this amount.	
Data Entry	Other Information Line 15	Districts receiving Impact Aid revenues only: This line could include the amount of the qualifying tax levy calculated on APOR 55-1, page 6 for districts that do not levy taxes.	
Data Entry	Other Information Line 17	Districts operating under a small school adjustment only: This section applies to any district that operated under the provisions of the small school adjustment, in accordance with A.R.S. §15-949(A), and exceeded the allowable student counts in the current year. Districts may hold an override election as provided in A.R.S. §15-481. Select the checkbox to calculate the maximum amount the district may budget on Budget, page 7, line 3(a), subject to an override election. The calculated amount will be displayed in the appropriate section of the Calculations tab. For purposes of small school adjustment, the FY 2022 student count is the 2021 ADM. Districts that activate this checkbox <u>must</u> also complete line 18 below.	
Data Entry	Other Information Line 18	Districts operating under a small school adjustment only: Enter the fiscal year that the district exceeded the allowable student counts for the first time as a 4 digit year. For assistance in determining the proper fiscal year to enter on this line districts should contact ADE, School Finance at SFBudgetTeam@azed.gov.	

Page	Reference	Instructions	Revision Instructions
Data Entry	Type 03 District Information Line 2	In accordance with A.R.S. §15-951, Type 03 common school districts may increase their Revenue Control Limit (RCL) and District Support Level (DSL) for tuition payable for high school students who attend school in another school district. However, the bond issues (Debt Service) portion of those costs that are included in the RCL and DSL are limited based on the number of students for which the resident district pays tuition; the remaining bond issues portion may be used to increase the General Budget Limit (GBL) on page 7.	
Data Entry	Type 03 District Information Line 2 Continued	This section allows common school districts not within a high school district (Type 03) to budget the amount of tuition expenditures that will increase the DSL and RCL and the amount that will increase the GBL, based on the estimated tuition charges provided by the district of attendance. The estimated tuition for the budget year is to be provided by the District of Attendance by May 1 of the current year.	
		Budget Revision The final amounts for all districts must be included on lines 2.f through 2.j. The total tuition adjustment (difference between lines 2.a though 2.e and lines 2.f through 2.j) will pull automatically to the calculation of the DSL and RCL.	Yes
		Final tuition charges will be provided by the District of Attendance by May 1 of the budget year, and amounts should be adjusted accordingly in lines 2.f through 2.j before May 15. Lines 2.a through 2.e should not be revised. (Note: Tuition bill charges may be reported by fund type. This relates to how the District of Attendance will apply tuition payments received; these are not the funds that the District of Residence must pay tuition from.) Districts should not include amounts for expenditures that are to be made from the Impact	
Data Entry	Type 03 District Information Line 3	Aid Fund. Common school districts no longer within a high school district due to the unification of the high school district that pay tuition that includes existing debt service from the former high school district or that includes the portion of any debt service of the unified school district that pertains to any construction or renovation of high school facilities should use the check box to properly calculate the district's debt service limitation on the Calculations page.	
Data Entry		Accommodation districts only: Accommodation districts that offer instruction in grades 9-12 should mark the check box to increase the transportation activity support level factor in accordance with A.R.S. §15-945.	
Data Entry	Accommodation District (Type 01) Information Line 2	Accommodation districts only: Only accommodation schools with a student count of more than 125 in grades K-8 or accommodation schools that offer instruction in grades 9-12 and have a student count of more than 100 in grades 9-12, should complete lines 2 through 4.	
		The maximum RCL addition that may be authorized by the County School Superintendent is displayed on Calculations tab, Calculation of M&O Fund Budget Balance Carryforward, line 15.e. The amount entered on page 7, line 7 cannot exceed this amount.	

Page	Reference	Instructions	Revision Instructions
Calculations	General	This page uses formulas and the information entered on the Cover and the Data Entry page to make the calculations that previously had been performed in the budget work sheets prior to FY 2021. Cells highlighted in pink contain a link to the related cell on the Data Entry page.	
		As no data is entered on this page, all cells are locked and formulas should not be changed without specific instructions from either the Arizona Auditor General's Accountability Services Division or ADE, School Finance.	
Calculations	Debt Service Per Pupil Tuition	If the district pays tuition to other districts for greater than 1,000 pupils or if the check box is activated on Data Entry page, line 3, the actual debt service cost per pupil is shown. (A.R.S. §§15-824 and 15-448.J)	
		If the district pays tuition to other districts for 750 or fewer pupils, the lesser of the actual debt service cost per pupil or \$750 is shown. If the district pays tuition to other districts for 1,000 or fewer but more than 750 pupils, the lesser of the actual debt service cost per pupil or \$800 is shown. (A.R.S. §15-824)	
Calculations	Debt Service Tuition Limit	If the district pays tuition to other districts for greater than 1,000 pupils or if the check box is activated on Data Entry page, line 3, the actual debt service cost per pupil is shown. (A.R.S. §§15-951.F and 15-448.J)	
		If the district pays tuition to other districts for 750 or fewer pupils, \$150 is shown. If the district pays tuition to other districts for 1,000 or fewer but more than 750 pupils, \$200 is shown. (A.R.S. §15-951.F)	
APOR55	General	Amounts entered on the Data Entry page will automatically populate the appropriate fields on the APOR55 page. Districts should compare and, when necessary, revise budgeted amounts to agree to the district's APOR 55-1 report, after it is issued by ADE.	
APOR55	Page 4, Audit Service Expense	The amount shown for audit expense may not agree to the District's actual APOR 55-1 report from ADE until the amount is manually entered by ADE later in the fiscal year.	
APOR55	Page 4, Activity Trip Level Factors	In accordance with A.R.S. §15-945(B), the support level for academic education, career and technical education, vocational education, and athletic trips is computed by multiplying the To and From School Support Level by the appropriate factor from the table below.	
		Route miles per eligible student	
		District type <u>1.0 or less</u> <u>More than 1.0</u>	
		Type 01 w/o HS instruction 0.10 0.12 The 01 w/o HS instruction 0.15 0.16	
		Type 01 w/ HS instruction 0.15 0.18 Type 02 0.15 0.18	
		Type 02 0.15 0.18 Type 03 0.15 0.18	
		Type 05 0.15 0.16 Type 04 0.10 0.12	
		Type 05 0.25 0.30	